LANDING GEAR SELECTIONS LISTING

FLEETCRAF1

Part No. Description 1013912

Ineoriginal Fleetcraft Square body with 4.5" tall 10x10 sand shoe. 16.87" travel, universal mount.

1013992 Fleetcraft Square body with 4.5" tall 10x10 sand shoe. 17" travel, outside mount. 1013993 Fleetcraft Square body with 10x10 cushion-foot shoe. 17" travel, outside mount. Fleetcraft Square body with 10x10 lo-pro cushion-foot shoe. 17" travel, inside mount. 1013994 1013995 Fleetcraft Square body with 4.5" tall 10x10 sand shoe. 17" travel, universal mount. 1013996 Fleetcraft Square body with 4.5" tall 10x10 sand shoe. 19" travel, outside mount.



, y.Modeli

Ine 51000!

the CMS1.

Part No. Description LGS-3A001 Holland Square body with 12" cushion-foot shoe. 16.5" travel, universal mount. LGS-4A001 Holland Square body with 12" cushion-foot shoe. 17.6" travel, universal mount. LGS-5A001 Holland Square body with 12" cushion-foot shoe. 18.8" travel, universal mount. LGS-3A105 Holland Square body with 4.9" tall 12x11.5 sand shoe. 16.5" travel, universal mount. LGS-4A105 Holland Square body with 4.9" tall 12x11.5 sand shoe. 17.6" travel, universal mount. LGS-5A105 Holland Square body with 4.9" tall 12x11.5 sand shoe. 18.8" travel, universal mount. Inesocooi

LG5001-70 Holland Square body with 4.5" tall 10x10 sand shoe. 17" travel, universal mount. LG5001-90 Holland Square body with 4.5" tall 10x10 sand shoe. 19" travel, universal mount.

LG4001-70 Holland Square body with 4.5" tall 10x10 sand shoe. 17" travel, universal mount. LG4001-90 Holland Square body with 4.5" tall 10x10 sand shoe. 19" travel, universal mount. LG400B-70 Holland Square body with 10x10 cushion-foot shoe. 17" travel, universal mount. LG400B-90 Holland Square body with 10x10 cushion-foot shoe. 19" travel, universal mount.

785131S Holland Square body with 10x10 cushion-foot shoe. 16.87" travel, universal mount. 1013932 Holland Square body with 2.5" tall 10x10 sand shoe. 16.87" travel, universal mount.



Outside mount M CUSHION OO Part No. Description A400-G-17 Jost Square body with 10x10 cushion-foot shoe. 17" travel, outside mount. A400-G-19 Jost Square body with 10x10 cushion-foot shoe. 19" travel, outside mount. Jost Square body with 10x10 lo-pro cushion-root cushion-r A400-G3-17 Jost Square body with 10x10 lo-pro cushion-foot shoe. 17" travel, outside mount. A400-G3-19 Outside mount A400-T-17 A400-T-19 A401-G-17 Jost Square body with 10x10 lo-pro cushion-foot shoe. 17" travel, inside mount. A401-G3-17 L. Inside mount A401-T-14 Jost Square body with 4.5" tall 10x10 sand shoe. 14" travel, inside mount. A401-T-17 Jost Square body with 4.5" tall 10x10 sand shoe. 17" travel, inside mount. A401-T-19 Jost Square body with 4.5" tall 10x10 sand shoe. 19" travel, inside mount. A401-T1-17 Jost Square body with 2" tall 10x10 sand shoe. 17" travel, inside mount. A441-G3-17 Jost Square body with 10x10 lo-pro cushion-foot shoe. 17" travel, inside mount.(Magnum!)

These landing gear have different leg travels and load capacities. This is a listing to let you know what we have in choices of Landing Gear. All of these Landing Gear have more part numbers than the ones listed here, changing the footware, travel, or capacity. As your landing gear headquarters, we add new legs all the time!



FLEETCRAFT LANDING GEAR SPECIFICATIONS - "THE ORIGINAL"

FLEETCRAFT QUALITY PARTS FOR THE TRUCKING INDUSTRY



Specification	าร			
Gearing:	3.2 turns to the inch in high gear 19.2 turns to the inch in low gear.			
Weight:	158 pounds (Cushion Foot model) 170 pounds (Sandshoe model)			
Certification	Fleetcraft models meet and/or exceed all TTMA/AAR specifications.			
Features				
Mount:	Universal mount - fits inside or outside trailer frame.			
Gearbox:	Permanently sealed with special formula EP grease for longer maintenance-free operation and <i>Constant Mesh Gearing</i> .			
Legs:	Upper and lower legs formed from HSLA tubing.			

1013912

Part No.Description1013912Fleetcraft Square body with 4.5" tall 10x10 sand shoe. 16.87" travel, universal mount.

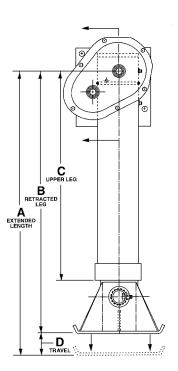
Load Capacities Per Pair (In Ibs.)								
Model	Screw Size	Maximum Static Load Over 2 Legs*	Ultimate Static Load Over 2 Legs*	Legs Bend or Break with Side Thrust*				
Square	1 ¹ / ₂ "	140,000	160,000	27,000				

Lift Capacity 39,000 lbs at 100 ft. lbs. Input Torque

5-Year Warranty! For defects in material and workmanship.

		Dimen		
Set No.	Α	В	С	D
Square L	egs With	າ 4.5" Sa	and Sho	es
1013912K	48.37"	31.50"	25.50"	16.87"

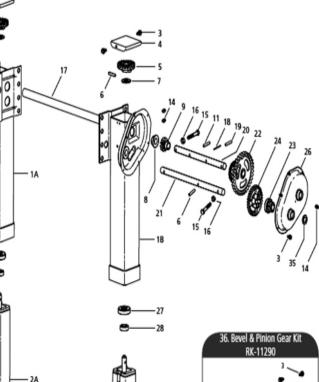




FLEETCRAFT SQUARE LEG LANDING GEAR

R)

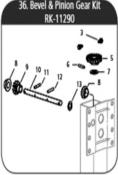


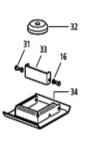


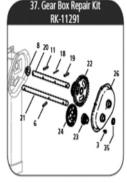


30

16 & 31



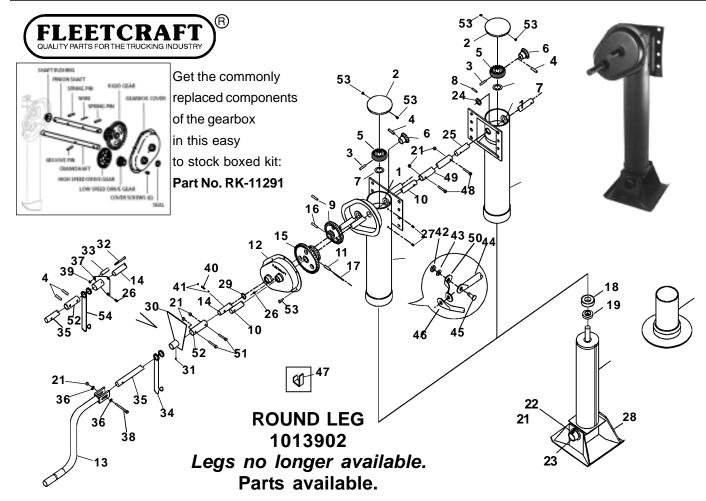




Gear Box Repair Kit Part No.RK-11291



FLEETCRAFT ROUND LEG LANDING GEAR



Item	Part			Item	Part		Item	Part
No.	No.	Description	No.	No.	Description	No.	No.	Description
1	724036	Bushing	24	J1219	Washer	46	1012589	Brace tube, adj
2	751601	Cover	25	750004	Shaft, pinion	47	XB-LG0085	Crank holder
3	725046	Groove pin,	26	1351-A3	Grease fitting	48	1151-B4	Bolt, hex head,
		5/16 X 1 ¹ / ₂	27	1351-A7	Grease fitting			3/8-16 X 2 ¹ / ₂
4	725002	Roll pin, 3/8 X 1 ³ / ₈	28	1011225	Sand shoe, replm't	49	9260-3	Intermediate shaft
5	730606	Bevel gear, 30T	29	729002	Seal			universal appl.
6	730011	Pinion bevel, 14T	30	J-4702	Crank shaft bracket	50	J4154	Brace ear
7	722017	Bushing - screw			(F.W. under 54)	51	1151-B1	Bolt, hex head,
8	725000	Roll pin - 5/16 x 1 ¹ / ₄	31	1351-A1	Grease fitting			3/8-16 X 1 ³ / ₄
9	750010	Gear set, sliding,	32	1151-B99	Bolt, 1/4-20 X 2 ¹ / ₄	52	J3292	Coupling
		37/12T	33	9375	Spacer	53	1655-A32	Screw, hex washer
10	750002	Shaft, pinion	34	J-122-B	Crank holder			head, 1/4-20 X 1/2
11	725003	Roll pin, 3/8 X 1 ¹ / ₂	35	750212	Crank shaft ext'n	54	6866	Crank holder
12	741158	Cover assembly	36	1751-A1	Washer, 3/8,			
13	1014438	Crank			plain, heavy	55	not available	Upper leg, 2 spd,
14	6943-2	Shaft, crank	37	9374-1	Crank bracket ass'y			25- ⁷ / ₁₆ " Lg. (-3)
15	750009	Gear set, rigid,		9374-2	Crank bracket ass'y	56	not available	Upper leg, 1 spd,
		26/51T	38	1151-B81	Bolt, hex head,			25- ⁷ / ₁₆ " Lg. (-3)
16	725000	Roll pin, 5/16 X 1 ¹ /4			3/8-16 X 2 ³ / ₄	57	not available	Lower leg, (-3)
17	729002	Spring clip	39	1402-A9	Lock nut, 1/4-20	58	not available	Lower leg ass'y
18	729108	Bearing ball	40	729000	Spring - detent			w/ cushion foot (-3)
	T151T	Brg. for HD appl.	41	729001	Ball - detent			
19	J4928-1	Collar	42	1401-A4	Hex nut, 5/8-11			
	J5321	Collar for HD appl.	43	1752-A4	Washer			
21	1402-A1	Nut lock, 3/8-16	44	1190656	Brace tube, cross,			
22	1151-B36	Bolt, 3/8-16 X 3/4			replacement, adj.			
23	1011223	Axle - for sandshoes	45	1151-B17	Bolt, hex head,			
					5/8-11 X 2			



FLEETCRAFT J-MODEL LANDING GEAR

Load Capacities Per Pair (In Ibs.)

Specifications

-		Lifting Capacity - 50,000 lbs.		
Gearing:	3.5 turns to the inch in high gear	-at 100 ft. Ibs input torque		
	32 turns to the inch in low gear.	Static Load Capacity - 160,000 lbs.		
Weight:	177 pounds (Cushion Foot model)	Side Load Capacity - 29,000 lbs.		
	188 pounds (Sandshoe model)	R		
Certification	: Fleetcraft models meet and/or exceed			
	all TTMA/AAR specifications.			
Features				
Mount:	All mounts available, universal, inside or ou	utside trailer frame.		
Gearbox:	No external gearbox! The gearing mechani	a 1		
	of one sturdy leg column-streamlined and p	protected from road wear. 1013		
Legs:	Nonlinear analysis was employed to deterr			
	of high strength low alloy steel for the land yielded the ideal shape.	ing gear. Finite analysis		

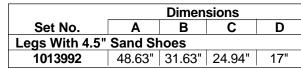
5-Year Warranty!

ŀ€∄F

When properly applied and installed, these legs are warrented to be free of defects in materials and workmanship under normal use and service for a period of five years.

Part No. Description

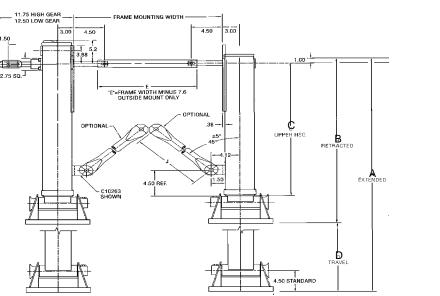
1013992	Fleetcraft Square body with 4.5" tall 10x10 sand shoe. 17" travel, outside mount.
1013993	Fleetcraft Square body with 10x10 cushion-foot shoe. 17" travel, outside mount.
1013994	Fleetcraft Square body with 10x10 lo-pro cushion-foot shoe. 17" travel, inside mount.
1013995	Fleetcraft Square body with 4.5" tall 10x10 sand shoe. 17" travel, universal mount.
1013996	Fleetcraft Square body with 4.5" tall 10x10 sand shoe. 19" travel, outside mount.







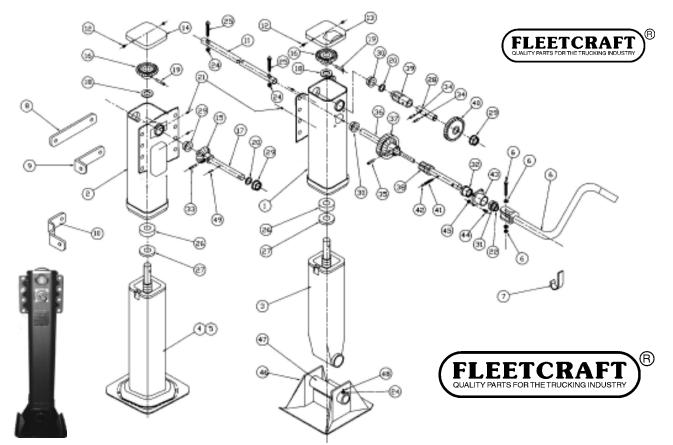






1013995

FLEETCRAFT J-MODEL LANDING GEAR PARTS DIAGRAM



ltem	Part No.	Qty.	Description
1		1	Outer Housing, 2 Speed
2		1	Outer Housing, 1 Speed
3		2	Inner Leg Ass'y, Standard
4		2	Inner Leg Ass'y, 10" Cushion
5		2	Inner Leg Ass'y, 10" Cushion
6	C10067.2	1	Standard Crankl w/Hardware
7	B10261	1	Crank hanger
8	C10262	2	Brace Lug, Flat
9	C10263	2	Brace Lug - 90 Degree
10	C10108	2	Brace Lug - W
11	B10066	1	Intermediate Cross Shaft
12	A10059.1	4	Cover Screw
13	C10217	1	Cover - 2 Speed
14	C10259	1	Cover - 1 Speed
15	C10177	1	Pinion Gear
16	C10155	2	Bevel Gear
17	B10130	1	Pinion Shaft - 1 Speed
18	A10102	2	Thrust Washer
19	A10052.3	2	Grooved Pin
20	A10218	2	Spacer Washer
21	A10040	4	Grease Fitting
22	A10283	1	Grease Seal
23	C10209	4	Strut Brace (not shown)
24	A10038.7	4	Self Locking Nut
25	A10037.1	2	Cross Shaft Bolt - 3/8" x 2" Gr5
26	A10033	2	Thrust Bearing

Part No. B10229S Shift Housing Kit - Includes #'s A10283, A10249, A10247, A10048, A10049, B10229 Item #'s 22, 31, 32, 41, 42, 43

ltem	Part No.	Qty.	Description
27	A10101	2	Collar
28	A10212	1	Output Shaft
29	A10255	3	Bushing
30	A10255	2	Bushing
31	A10249	1	Detent Bushing
32	A10247	1	Bushing
33	A10054.3	1	Roll Pin - 3/8" x 1 ¹ / ₂ "
34	A10260.1	2	Spiral Pin
35	A10054.7	1	Roll Pin - 3/8" x 1 ³ / ₄ "
36	B10236	1	Output Cluster Shaft
37	C10234	1	Output Cluster gear
38	C10233	1	Input Gear Shaft
39	C10078	1	Output Spur Gear
40	C10085	1	Input Spur Gear
41	A10049	1	Detent Spring
42	A10048	2	Detent Ball
43	B10229	1	Shift Housing
44	A10230	4	Shift Housing Bolt
45	A10038.6	4	Self Locking Nut
46	C10035	2	Shoe - 10" x 10" x 41/2" Standard
46	C10135	2	Shoe - 10" x 10" x 2"
46	C10256	2	Shoe - 10" x 12" x 4 ¹ / ₂ "
46	C10257	2	Shoe - 10" x 12" x 2"
47	B10036	2	Shoe Axle
48	A10037.3	2	Hex head Bolt
49	A10054.6	2	Roll Pin - 1/4" x 1 ¹ / ₄ "

Part No. B10285 Shaft Housing Assembly - Includes #'s B10229S, C10233 (The Kit to the Left! and Item # 38.)

HOLLAND MARK V PART NUMBERS AND SPECIFICATIONS

Holland Mark V Landing Gear							
All Sets Listed Are Universal Mount							
	Leg Set 2 Speed 1 Speed						
Leg Set	Less	Leg	Leg	Leg			
Complete	Hardware	Part No.	Part No.	Travel	Footware		
LGS-1A105K	LGS-1A105S	XA-S8-1A105	XA-S9-1A105	13.5"	Standard Sandshoes		
LGS-3A001K	LGS-3A001S	XA-S8-3A001	XA-S9-3A001	16.5"	12" Self Leveling Foot		
LGS-3A105K	LGS-3A105S	XA-S8-3A105	XA-S9-3A105	16.5"	Standard Sandshoes		
LGS-4A001K	LGS-4A001S	XA-S8-4A001	XA-S9-4A001	17.6"	12" Self Leveling Foot		
LGS-4A105K	LGS-4A105S	XA-S8-4A105	XA-S9-4A105	17.6"	Standard Sandshoes		
LGS-5A001K	LGS-5A001S	XA-S8-5A001	XA-S9-5A001	18.8"	12" Self Leveling Foot		
LGS-5A105K	LGS-5A105S	XA-S8-5A105	XA-S9-5A105	18.8"	Standard Sandshoes		
LGH-3A312K	LGH-3A312S	XA-H8-3A312	XA-H9-3A312	16.5"	Solid Axle, Heavy Duty Sandshoes		
LGH-4A312K	LGH-4A312S	XA-H8-4A312	XA-H9-4A312	17.6"	Solid Axle, Heavy Duty Sandshoes		



	Landing Gear Dimensions						
Travel Code	Travel	-	elf veler		d. shoe		
		Α	В	Α	В		
0	12.5	37.0	24.5	37.8	28.4		
1	13.5	41.8	28.3	43.6	29.1		
2	15.0	44.8	29.8	45.6	30.6		
3	16.5	47.8	31.3	48.6	32.1		
4	17.6	50.0	32.4	50.8	33.2		
5	18.8	53.3	33.6	53.1	34.4		



2.5 turns to the inch in high gear 33.8 turns to the inch in low gear.
199 pounds (Less hardware)
Meets and/or exceeds
all TTMA/AAR specifications. 62,500 lbs at 100 ft. lbs. of input torque
Universal mount - fits inside or outside trailer frame. Mounting and turn ratios all match previous Mark V models.
Deep grease reservoir in the riser nut insures constant lubrication of the
elevating screw.

		LGS - 1 A 1 05 K
Mounting	Axle Type	Estimate On the

Model No. Description LG Set	Model LGS	Travel Code	Mounting Code	Axle Type Code	Footware	Code	Kit	Code
1 Speed Leg 2 Speed Leg			A: Univ. B: Inside	0: No Axle 1: Std Axle	01: 12" Dia. Self Leveler 03: 9" Dia. Wheels	10: No Footware 13: 2.5" x 12" x 11.5"	K:	L/G Kit Complete
			C: Outside	2: Heavy Pipe 3: Solid	05: 4.9" x 12" x 11.5" S/shoe 08: Large 5" x 14" x 19" S/shoe	Low Profile Sandshoe 14 2.4" x 10" x 11.5" Cush. Ft.	S:	Legs Only

SAF-HOLLAND MARK V LANDING GEAR PARTS - LISTING





Recessed gearbox cover identifies these Holland legs.

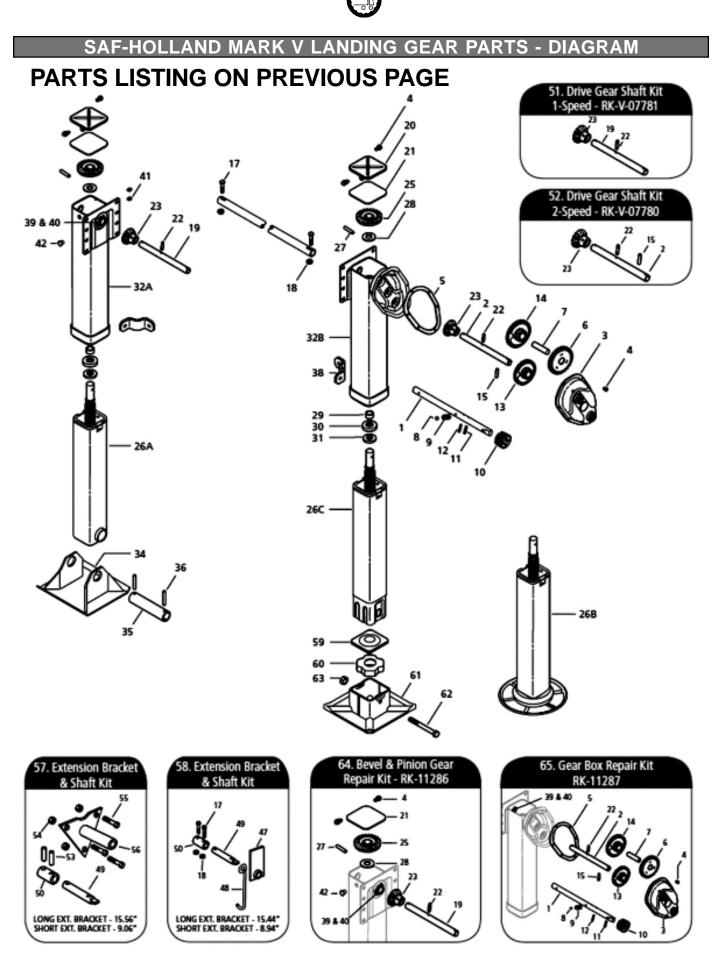
NO.	DESCRIPTION	PART NO.	SPE		NO.	
NU.	DESCRIPTION	FARI NU.	ONE	TWO	NO.	
1	Shifter Shaft	SEE PAGE 18	-	1	41	_
2	Drive Gear Shaft	SEE PAGE 18	-	1	41	Lube
3	Gearbox Cover Assembly	XA-V-06618		1	42	Plas
4	Thread Rolling Screw	XB-06372	2	8	47	Cran
5	Gearbox Gasket	XB-V-06621		1	48	Cran
6	Idler Gear	XA-V-06602	-	1	49	Exte
7	Idler Gear Shaft	XA-V-07085	-	1	49	Exte
8	Ball	XB-BAL-023-01	-	1	50	Cran
9	Spring	XB-SPG-020-02	-	1	51	Driv
10	Shifter Gear	XA-V-06604-1	-	1	52	Driv
11	Pin25" x 1.44"	XA-CRP-V-06633		1	53	Groo
	Spring Pin22" x 1.50"	X8-21-S-218-1500		1	54	Lock
_	Spur Gear	XA-V-06606		1	55	HHC
_	Step Gear	XA-V-06603		1	56	Exte
	Pin38" x 1.5"	XA-CRP-V-06634		1	_	Exte
17		XB-V-444-4	1	1		Exte
_	Lock Nut - 3/8"-16	XB-338	1	1	57	Exte
	Bevel Pinion Gear Shaft (Single Speed)	SEE PAGE 18	1			Exte
	Upper Leg Cover	XA-V-06611	1	1	58	_
21	Gasket	XB-V-07054	1	1	59	
	Groove Pin .38" x 1.50"	XB-GP-38-1-12-E	1	1	60	
	Bevel Pinion Gear		1	1		_
_		XA-V-06600	-	-	61	Rem
_	Shim (As Required) (Not Shown)	XB-01977	2	2	62	Hex
_	Bevel Gear	XA-V-06601	1	1		Тор
	Inner Leg & Screw Assy 05, 13, 15 or 23 Series	SEE PAGE 18	1	1		Beve
	Inner Leg & Screw Assy 312 Series (Not Shown)	SEE PAGE 18	1	1	00	Gea
_	Inner Leg & Screw Assy 01 Series	SEE PAGE 18	1	1		
	Inner Leg & Screw Assy 012 Series (Not Shown)	SEE PAGE 18	1	1		
	Inner Leg & Screw Assy 24 Series	SEE PAGE 18	1	1		
	Inner Leg & Screw Assy 014 Series (Not Shown)	SEE PAGE 18	1	1		
27	Pin38" x 2"	XA-CRP-V-06635	1	1		
	Washer	XB-V-06632	1	1		
	Bushing	XB-V-06630	1	1		
30	Thrust Bearing	XB-V-647	1	1		
30	Thrust Bearing - Heavy Duty	XB-V-647-1	1	1		
31		XA-V-06629	1	1		
32A	Upper Leg - 1-Speed	SEE PAGE 18	1			
	Upper Leg - 1-Speed Heavy Duty (Not Shown)	SEE PAGE 18	1	-		
	Upper Leg - 2-Speed	SEE PAGE 18	-	1		
	Upper Leg - 2-Speed Heavy Duty (Not Shown)	SEE PAGE 18	-	1		
	Skid Foot - 4.9" x 12" x 11.5"	XA-V-796-B-1	1	1		
	Skid Foot - 2.5" x 12" x 11.5"	XA-V-796-L	1	1		
	Skid Foot - 3.8" x 10" x 11.5"	XA-V-796-WS	1	1		
	Skid Foot 2.4" x 10" x 11.5"	XA-V-796-LWS	1	1		
	Skid Foot - 4" x 12" x 16"	XA-HV-796	1	1		
	Standard Axle	XA-V-1901-1	1	1		
	Solid Axle	XA-V-1903-1	1	1		
	Heavy Pipe Axle	XA-V-1903-1	1	1		
36		XB-21-S-375-3000	2	2		
_						
	Brace Lug Reasing	XA-V-1938	1	1		
	Bearing Retainer	XB-LG0559 XB-LG1570	2	1		D
40						

NO.	DESCRIPTION	PART NO.	SPE	EED
NO.	DESCRIPTION	PART NO.	ONE	TWO
41	Lube Fitting	XB-767	1	2
41	Lube Fitting w/Extension (Not Shown)	XB-767-L	1	1
42	Plastic Plug	XB-01789	1	1
47	Crankshaft Bracket (Optional)	XA-V-971		1
48	Crank Hanger (Optional)	XB-V-1915		1
49	Extension Shaft - Long (Optional) - 15.44"	XA-V-1916	-	1
49	Extension Shaft - Short (Optional) - 8.94"	XA-V-1916-1		1
50	Crankshaft Coupling (Optional)	XA-V-630-2	-	1
51	Drive Gear Shaft Kit - 1-Speed	RK-V-07781	-	1
52	Drive Gear Shaft Kit - 2-Speed	RK-V-07780	-	1
	Groove Pin - 3/8" x 1.38" (Optional)	XB-GP-38-138-5	-	2
54	Locknut - 1/4"-28 (Optional)	XB-3103	-	3
55	HHCS - 1/4"-28 x 3" (Optional)	XB-07618		3
56	Extension Bracket - Long - 15.56"	XA-V-07601-1	-	1
56	Extension Bracket - Short - 9.06"	XA-V-07601-2	•	1
57	Extension Bracket & Shaft Kit - Long - 15.56"	RK-V-07602-1	-	1
57	Extension Bracket & Shaft Kit - Short - 9.06"	RK-V-07602-2		1
58	Extension Bracket & Shaft Kit - Long - 15.44"	RK-V-1997-1	-	1
58	Extension Bracket & Shaft Kit - short - 8.94"	RK-V-1997-2		1
59	Cushion Foot Plate	LG1829	1	1
60	Rubber Cushion	XB-LG0713	1	1
61	Removable Cushion Foot	XA-V-796-RCF	1	1
62	Hex Head Screw - 5/8"-11 x 6" - GR2	XB-HHC-050-114	1	1
63	Top Lock Nut - 5/8"-11 - GR.C	1	1	
64	Bevel & Pinion Gear Repair Kit	RK-11286	1	1
65	Gear Box Repair Kit	RK-11287		1



DIAGRAM ON NEXT PAGE

and a second





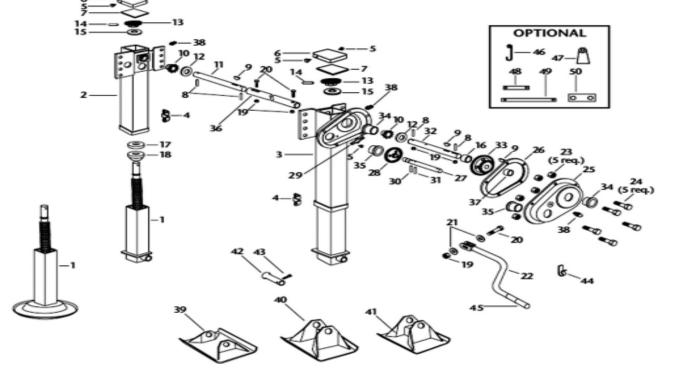
HOLLAND FORMULA 150 LANDING GEAR (OBSOLETE)

Part No.LG2191-01 Kit, R.H. Shaft & Gear				
Qty.	Part No.	Desc		
2	XB-KEY-018-02	Woodruff Key		
1	LG2125	Tube Spacer		
1	XA-02043-1	Cluster Gear		
1	LG2126	Spacer		
1	XB-PW-016-19	Flat Washer		
1	XA-06217	Pinion Gear		
2	XB-SP-014-27	Pin Spring		
1	XA-06216-A-R	Jack Shaft		

- 5

This Landing Gear No Longer Made, <u>NOT ALL Parts</u> Are Available!

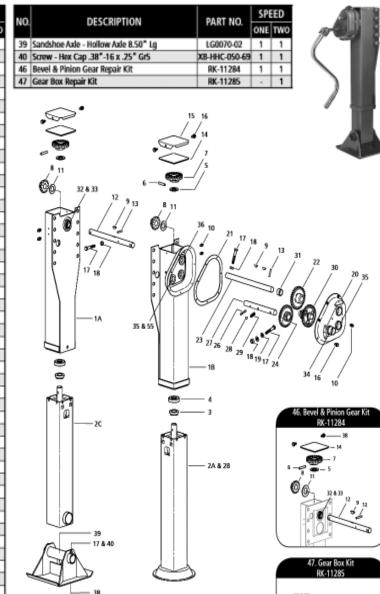




ltem	Part No.	Qty.	Description	Item	Part No.	Qty.	Description
1	N/A	2	Inner leg and screw assembly	26	XB-01791	1	Gearbox cover gasket
2	N/A	1	Single speed outer leg	27	Call for options	1	Crank shaft
3	N/A	1	2-speed outer leg	28	XA-0306-1	1	Drive cluster gear .88" bore
4	LG0266	2	Brace ear	29	XB-03370-1	1	Shifter spring
5	XB-STS-008-11	5	Self-tapping screws	30	XB-21-S-187-1000	1	Roll pin .19" x 1"
6	XA-06218	2	Upper leg cover	31	XA-01792	1	Pin
7	XB-LG0893	2	Leg cover gasket	32	Call for options	1	2-speed drive shaft
8	XB-SP-014-27	4	.25" x 1.50 spring pin	33	LG2131-02	1	Driven cluster gear (1" bore)
9	XB-KEY-018-02	3	Woodruff key	34	XB-0307-PM	2	Bearing (1" diameter)
10	XB-LG1823-01	2	Pinion gear	35	XB-0308-PM	2	Bearing (.88" diameter)
11	N/A	1	Single speed drive shaft	36	LG0094-6825	1	Cross shaft
12	XB-PW-016-19	2	Washer	37	LG2125	1	Tube spacer
13	XA-LG0570	2	Bevel gear	38	XB-GRF-022-16	5	Lube fitting
14	XB-GP-052-21	2	.38" x 2" groove pin	39	LG0056	2	Skid foot (2.00" high)
15	XB-PW-016-62	2	Washer	40	LG0055	2	Skid foot (4.5" high) standard
16	LG2126	1	Spacer	41	LG0055-01	2	Skid foot (4.5" high) hvy. duty
17	XB-BRG-013-77	2	Thrust bearing	42	LG0070-02	2	Axle
18	XB-LG0544	2	Collar	43	XB-HHC-050-69	2	.38"-16 x .75" hex bolt
19	XB-SLN-012-04	5	.38"-16 locknut	44	XB-LG0085	1	Crank holder
20	XB-HHC-050-42	3	.38"-16 x 2.25 hex bolt	45	XA-01918-1	1	Extra long crank (optional)
21	XB-PW-016-03	2	.38" flat washer	46	LG0086-01	1	Crank hanger (optional)
22	XA-01918	1	Crank handle assy.	47	XA-02195	1	Extension bracket (optional)
23	XB-3103	5	.25"-28 locknut	48	XA-02198-2	1	Short ext. shaft (optional)
24	XB-CX-14-28-F-58	5	.25"-28 x .62" hex bolts	49	XA-02198-1	1	Long ext. shaft (optional)
25	XA-06224-A	1	Gearbox cover	50	XA-02197	1	Coupling

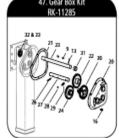
SAF-HOLLAND MODEL 50,000 LANDING GEAR

NO.	DESCRIPTION	PART NO.	SPI	
NU.	DESCRIPTION	PART NO.	ONE	TWO
3	Collar	XB-LG0544	1	1
4	Thrust Bearing	XB-BRG-013-77	1	1
5	Washer - FL 2*00 x 1.192*ID x .125*THK	XB-PW-016-62	1	1
6	Pin - 3/8"dia. X 2"	XB-CRP-V-06635	1	1
7	Bevel Gear	XA-LG0570-01	1	1
8	Pinion Gear	LG0531-02	1	1
9	Key - Woodruff .250 x .875 #807	XB-KEY-018-02	1	2
10	Ftg - Grease .25"-28 Self Tapping	XB-GRF-022-16	2	3
11	Washer - FI 1.875"OD x 1.015"ID x .0625" THK	XB-PW-016-19	1	1
12	Jack Shaft LH Universal Mount	LG0259	1	-
12	LH Standard Mount	LG0369-01	1	
12	LH Conventional Mount	LG0369-05	1	-
12	LH Reverse Mount	LG0436	1	-
13	Pin - Spring Dia .25" x 1.5"	X8-SP-014-27	1	1
14	Gasket	XB-LG0413	1	1
15	Cover	LG0264	1	1
16	Self-Tapping Screw25*-20 x .5* Lg	XB-STS-008-11	2	9
17	Screw - Hex Hd .38"-16 x 2.25" Gr5	X8-HHC-050-42	1	2
18	Self-Locking Nut38"-16	XB-SLN-012-04	2	3
19	Washer38" Std. Type A	XB-PW-016-03	-	2
20	Gearbox Half - Outside	XB-VLG0663		1
21	Gearbox Gasket	XB-LG0428		1
22	Output Geaer	LG0543-01		1
	RH Jackshaft - Universal Mount	LG0260	-	1
23	RH I-8 Standard Mount	LG0370-01	· ·	1
23	RH Conventional Mount	LG0370-05	-	1
23	RH Reverse Mount	LG0438	-	1
24	Input Gear	LG0541-01	-	1
	Groove Pin25"x 1.50" Lg Type E	XB-GP-014-07		1
	Shift Shaft - Universal Mount	LG0261-01	-	1
27	I-Beam & Conventional Mount	LG0371-01		1
	Reverse Mount	LG0437	-	1
	Shift Lock Ball	XB-BAL-023-07		1
	Shift Lock Spring	XB-SPG-020-36	-	1
	Idler Gear	XB-LG0542-01		1
	Spacer Bushing	XB-LG0219-01	-	1
_	Retainer - Hex Lock	LG2094	2	1
	Hex Lock Boss	LG2095	2	1
_	Shift Lock Boss	XB-LG0658-01		1
	Gearbox Boss	XB-LG0659-01	-	4
	Gearbox Boss - Inside Half	XB-LG0660		1
_	Sandshoe 10" X 10" X 4.50"	50616001	1	1
	Sandshoe 10" X 12" X 4.50"	50616000	1	1
	Sandshoe 10" X 10" X 2.00"	50616008	1	1
	Sandshoe 10" X 12" X 2.00"	50616007	1	





Gear Box Repair Kit **Part No. RK-11285**



Specifications:

Low Speed Gear Ratio - With Low Speed Gear Ratio of 34.4 turns/inch and high speed of 4.5 turns/inch provides 60,000 lbs. lift capacity at 100 ft./lbs. input torque and quick speed to the ground. Universal Mt. 'A' dimension with retracted shoe is 31.188" to shaft.

Features:

Dependable Warranty - A comprehensive warranty-5-year parts, 2-year labor. Massive 5" Upper Housing Structure Lower Leg - 12% larger than standard. Certification: Meets and/or exceeds all TTMA/AAR specifications.

Model 50,000					
Load Cap					
Per Pair	Per Pair (In Ibs.)				
Ultimate	Lateral &				
Static Load	longitudinal				
Over 2 Legs*	Strength				
170,000	29,000				
With proper breeing					

*With proper bracing.

Stnd. 17" travel Complete Set LG5001-70K Less Hardware LG5001-70S 2 Speed LG5001-72 1 Speed LG5001-71

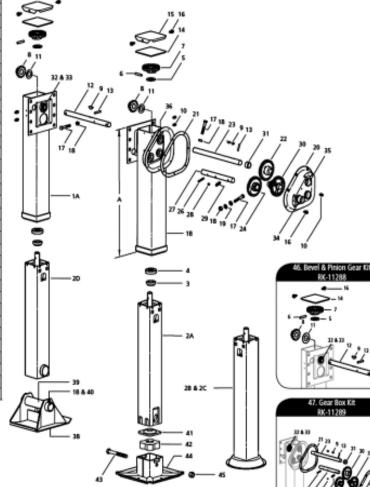


SAF-HOLLAND MODEL 51,000 LANDING GEAR

ALL DisScription PART HOL ONE TWO 3 Collar XB-160544 1 1 4 Thrust Bearing XB-88G-013-77 1 1 5 Washer - P, 200 x 1.19210 x.125THK XB-4069-06855 1 1 6 Pin-396*dax, X2* XA-4089-406855 1 1 7 Bevel Gear XB-161803-01 1 1 8 Pinion Gear XB-161803-01 1 1 9 Key - Woodruff .25* x.875* XB-867-02-16 2 3 10 Figs - Grosze .25*.28 Self Tapping XB-867-02-16 2 3 11 Washer - FI 1.875*00 x 1.015*D x.065* THK XB-99-016-19 1 1 12 LH Conventional Mount LG0946-02 1 - 12 LH Goverse Mount LG0946 1 - 13 Pin - Spring Dia .25* x 1.5* XB-58-014-27 1 1 14 Gasaket XB-160681 1 2 9	NO.	DESCRIPTION	PART NO.	SPEED		
4 Thrust Bearing X8-BRG-013-77 1 1 5 Wusher - R. 200 x 1.1921D x .125THK XB-PW-016-62 1 1 6 Pin - 348"dia. X 2" XA-C8P-V-06635 1 1 7 Bevel Gear XA-LG0570-01 1 1 8 Prinion Gear XB-LG1823-01 1 1 9 Key -Woodruff .25" x .875" XB-KEY-018-02 1 2 10 Fkg - Greaze .25"-28 Self Tapping XB-GFF-022-16 2 3 11 Washer - FL 1.875" 00 x 1.015" D x .065" THK XB-FW-016-19 1 1 12 LH Convertional Mount LG0946 1 -1 12 LH Convertional Mount LG0946 1 -1 14 Gasket XB-LG0830 1 1 15 Cover XA-LG0880 1 1 16 Self-Lapping Screw .25"-20 x .5" Lg XB-SFN-014-27 1 1 16 Self-Lapping Screw .35"-20 x .5" Lg XB-LG0830 1 1 <th>NU.</th> <th>DESCRIPTION</th> <th>PART NO.</th> <th>ONE</th> <th>TWO</th>	NU.	DESCRIPTION	PART NO.	ONE	TWO	
5 Washer - FL 200 x 1.192ID x . 125THK XB-PW-016-62 1 1 6 Pin - 3/8"dia. X 2" XA-CRP-V-06635 1 1 7 Bevel Gear XA-LGD570-01 1 1 8 Prinion Gear XB-LG1823-01 1 1 9 Key - Woodruff .25" x .875" XB-SEF-018-02 1 2 10 Fig Greaze .25" -28 Self Tapping XB-GRF-018-02 1 2 11 Washer - FI 1.875"00 x 1.015" ID x .065" THK XB-PW-016-19 1 1 12 LH Standard Mount LG0946 1 - 12 LH Konvertional Mount LG0948 1 - 13 Pin - Spring Dia .25" x 1.5" XB-SP-014-27 1 1 14 Gasket XB-LG0833 1 1 1 15 Cover XA-LG0880 1 1 1 16 Self-Lapping Screw .25"-20 x .5" Lg XB-HMC-050-42 2 3 19 Washer .38" Stil Type A XB-LG0428	3	Collar	X8-LG0544	1	1	
6 Pin - 3/8" dia. X 2" XA-CRP-V-06635 1 1 7 Bevel Gear XA-LGDS70-01 1 1 8 Prinion Gear XB-LG1823-01 1 1 9 Key - Woodruff .25" x .875" XB-RF-022-16 2 3 11 Washer - Fl 1.875" OD x 1.015" ID x.065" THK XB-RF-022-16 2 3 11 Washer - Fl 1.875" OD x 1.015" ID x.065" THK XB-RF-012-16 2 3 12 LH Standard Mount LG0946 1 - 12 LH Conventional Mount LG0946 1 - 12 LH Revesse Mount LG0948 1 - 13 Pin - Spring Dia .25" x 1.5" XB-SR-014-27 1 1 14 Gasket XB-LG0830 1 1 1 15 Cover XA-LG0880 1 1 1 16 Self-Locking Nut.38"-16 & 2.25" Lg GRS XB-HHC-050-42 1 2 3 19 Washer .38" Std Type A XB-FW-016-03	4		X8-BRG-013-77	1	1	
7 Bevel Gear XA-LG0570-01 1 1 8 Pinion Gear XB-LG1823-01 1 1 9 Key - Woodruff .25" x .875" XB 45Y-018-02 1 2 10 Fig - Grosse .25" .28 Self Tapping XB -GRF-022-16 2 3 11 Washer - FI 1.875" OD x 1.015" ID x .065" THK XB -PW-016-19 1 1 12 LAK Shaft LH Universal Mount LG0946 1 - 12 LH Conventional Mount LG0946 1 - 12 LH Conventional Mount LG0946 1 - 13 Pin - Spring Dia .25" x 1.5" XB -SF-014-27 1 1 14 Gasket XB -LG0893 1 1 1 15 Cover XA -LG0880 1 1 2 1 15 Self-Locking Nut .38" -16 XB -SIX-008-11 2 1 2 16 Self-Locking Nut .38" -16 XB -LG0428 1 2 2 16 Self-Locking Nut	5	Washer - FL 200 x 1.192ID z .125THK	XB-PW-016-62	1	1	
8 Pinion Gear XB-LG1823-01 1 1 9 Key - Woodruff .25" x .875" XB-KEY-018-02 1 2 10 Ftg - Grease. 25" .28 Self Tapping XB-GRF-022-16 2 3 11 Washer - H 1.875" OD x .1015" D x .065" THK XB-PW-016-19 1 1 12 LA Stanft LH Universal Mount LG0946 1 - 12 LH Convertional Mount LG0946 1 - 12 LH Convertional Mount LG0948 1 - 13 Pin - Spring Dia .25" x 1.5" XB-SP-014-27 1 1 14 Gasket XB-LG0880 1 1 1 15 Cover XA-LG0880 1 1 1 16 Self-Locking Nut .38"-16 XB-SI-008-11 2 9 3 17 Screw, Hex Cap .38"-16 XB-SI-008-11 2 3 1 18 Self-Locking Nut .38"-16 XB-SI-006-03 - 2 3 18 Self-Locking	6		XA-CRP-V-06635	1	1	
9 Key - Woodruff .25" x .875" XB-KEY-018-02 1 2 10 Ftg - Grease .25"-28 Self Tapping XB-GRF-022-16 2 3 11 Washer - H 1.875" OD x 1.015" D x .065" THK XB-PW-016-19 1 1 12 LACk Shaft LH Universal Mount LG0946 1 - 12 LH Standard Mount LG0946-02 1 - 12 LH Revesse Mount LG0948 1 - 13 Pin - Spring Dia .25" x 1.5" XB-SP-014-27 1 1 14 Gasket XB-LG0293 1 1 1 15 Cover XA-LG0830 1 1 1 16 Self-Locking Nut .38"-16 XB-SP-008-11 2 9 1 2 3 19 Washer .38" Staft Type A XB-PW-016-03 2 2 2 3 1 1 1 2 3 19 Washer .38" Staft Type A XB-PW-016-03 2 2 2 1 2 3	7	Bevel Gear	XA-LG0570-01	1	1	
10 Fig Grease. 25"-28 Self Tapping X8-GRF-022-16 2 3 11 Washer - Fl 1.875" OD x 1.015" ID x .065" THK X8-PW-016-19 1 1 12 Jack Shaft LH Universal Mount LG0946 1 - 12 LH Conventional Mount LG0946 1 - 12 LH Conventional Mount LG0946 1 - 13 Pin - Spring Dia .25" x 1.5" X8-SP.014-27 1 1 14 Gasket X8-LG0948 1 - 15 Cover XA-LG0893 1 1 16 Self-Tapping Screw .25"-20 x .5" Lg X8-STS-008-11 2 9 17 Screw, Hex Cap .38"-16 X8-SUN-012-04 2 3 19 18 Self-Locking Nut .38"-16 X8-SUN-012-04 2 3 1 20 Geenbox Half, Outside X8-LG0428 1 1 2 21 Geenbox Gasket X8-LG0428 1 1 2 21 Geenbox Gasket	8		XB-LG1823-01	1	1	
11 Washer - Fl 1.875"OD x 1.015" ID x .065" THK X8-PW-016-19 1 1 12 Jack Shaft LH Universal Mount LG0946 1 - 12 LH Standard Mount LG0946 1 - 12 LH Conventional Mount LG0946 1 - 13 Pin - Spring Dia .25" x 1.5" X8-SP.014-27 1 1 14 Gasket X8-LG0893 1 1 1 15 Cover XA-LG0893 1 1 1 2 9 17 Screw, Hex Cap38" - 16 X8-SP.004-22 1 2 1 2 18 Self-Locking Nut .38" - 16 X8-SUN-012-04 2 3 3 1 2 1 2 16 Gearbox Kasket X8-LG0428 1 1 2 3 1 121 Gearbox Gasket X8-LG0428 1 1 1 1 22 Output Gear LG0543-01 1 1 1			XB-KEY-018-02	1	2	
12 Jack Shaft LH Universal Mount LG0927 1 - 12 LH Standard Mount LG0946 1 - 12 LH Conventional Mount LG0946 1 - 12 LH Conventional Mount LG0946 1 - 13 Pin - Spring Dia .25" x 1.5" XB-SP-014-27 1 1 14 Gaslat XB-LG0893 1 1 1 15 Cover XA-LG0830 1 1 1 2 1 2 16 Self-Tapping Screw .25"-20 x .5" Lg XB-STS-008-11 2 3 1 2 3 19 Washer .38" Std Type A XB-SU-012-04 2 3 1 2 2 3 1 2 2 3 1 2 2 3 1 2 2 3 1 2 3 1 2 2 3 1 2 3 1 2 3 1 2 3 1<			X8-GRF-022-16	2	3	
12 LH Standard Mount LG0946 1 - 12 LH Conventional Mount LG0946-02 1 - 12 LH Reverse Mount LG0948 1 - 13 Pin - Spring Dia .25" x 1.5" XB-SP-014-27 1 1 14 Gasket XB-LG0893 1 1 1 15 Cover XA-LG0880 1 1 1 16 Self-Tapping Screw .25"-20 x .5" Lg XB-ST-008-11 2 9 1 17 Screw, Hex Cap .38"-16 x 2.25" Lg GR5 XB-HMC-050-42 1 2 3 19 Washer .38" Std Type A XB-FWHC-050-42 2 3 1 1 1 1 1 1 1 1 1 1 2 1 2 1 2 1			X8-PW-016-19	1	1	
It H Conventional Mount LG0946-02 1 12 LH Conventional Mount LG0948 1 - 13 Pin - Spring Dia .25" x 1.5" XB-SP-014-27 1 1 14 Gasket XB-LG0893 1 1 15 Cover XA-LG0880 1 1 16 Self-Tapping Screw 25"-20 x .5" Lg XB-STS-008-11 2 9 17 Screw, Hex Cap .38"-16 x 2.25" Lg GRS XB-HHC-050-42 1 2 18 Self-Locking Hut.38"-16 XB-SH-012-04 2 3 19 Washer .38" Std Type A XB-IG0063 - 1 20 Gearbox Half, Outside XB-LG0028 - 1 21 Gearbox Gasket XB-LG0028 - 1 22 Output Gear LG0947 - 1 23 RH I- Universal LG0947 - 1 24 Input Gear LG0947 - 1 23 RH Reverse LG0947 -				-		
12 LH Reverse Mount LG0948 1 - 13 Pin - Spring Dia .25" x 1.5" XB-SP-014-27 1 1 14 Gasket XB-LG0893 1 1 15 Cover XA-LG0880 1 1 16 Self-Tapping Screw 25"-20 x .5" Lg XB-STS-008-11 2 9 17 Screw, Hex Cap .38"-16 x 2.25" Lg GRS XB-HHC-050-42 1 2 18 Self-Locking Nut.38"-16 XB-SN-012-04 2 3 19 Washer .38" Std Type A XB-HMC-050-42 1 2 20 Gearbox Half, Outside XB-LG0428 - 1 21 Gearbox Gasket XB-HO028 - 1 22 Output Gear LG0928 - 1 23 RH L-Universal LG0947 - 1 24 Input Gear LG0947 - 1 25 Shift Shaft - Universal LG0947 - 1 26 Groove Pin, Type E 0.25" x 1.	12	LH Standard Mount	LG0946	1		
13 Pin - Spring Dia .25" x 1.5" XB-SP-014-27 1 1 14 Gasket XB-LG0693 1 1 15 Cover XA-LG0830 1 1 16 Self-Tapping Screw .25"-20 x.5" Lg XB-STS-008-11 2 9 17 Screw, Hex Cap .38"-16 x 2.25" Lg GRS XB-HIMC-050-42 1 2 18 Self-Locking Nut .38"-16 XB-SN-012-04 2 3 19 19 Washer .38" Staf Type A XB-PM-016-03 2 2 0 6earbox Gasket XB-LG0428 1 1 20 Gearbox Gasket XB-LG0428 1 1 1 1 21 Gearbox Gasket XB-LG0428 1 1 1 1 23 RH Feleam LG0947 1 1 1 1 23 RH Conventional LG0947 1 1 1 24 Input Gear LG0947 1 1 1 26 Gnoove Pin, Type E Ø.25	12	LH Conventional Mount	LG0946-02	1		
14 Gasket XB-LG0093 1 1 15 Cover XA-LG0093 1 1 16 Self-Tapping Screw .25" -20 x.5" Lg XB-STS-008-11 2 9 17 Screw, Hex Cap .38" -16 x 2.25" Lg GRS XB-HIK-050-42 1 2 18 Self-Locking Nut .38" -16 XB-SLN-012-04 2 3 19 Washer .38" Stell Type A XB-PM-016-03 2 2 20 Gearbox Gasket XB-LG00428 1 1 21 Gearbox Gasket XB-LG00428 1 1 22 Output Gear LG0947 1 1 23 RH Feleam LG0947 1 1 23 RH Conventional LG0947 1 1 24 Input Gear LG0947 1 1 23 RH Reverse LG0947 1 1 24 Input Gear LG0947 1 1 25 Shift Shaft - Universal LG0947 1 <td></td> <td></td> <td>LG0948</td> <td>1</td> <td></td>			LG0948	1		
15 Cover XA-LG0880 1 1 16 Self-Tapping Screw 25"-20 x.5" Lg XB-STS-008-11 2 9 17 Screw, Hex Cap .38"-16 x 2.25" Lg GRS XB-HHC-050-42 1 2 18 Self-Locking Nut.38"-16 XB-SIN-012-04 2 3 3 19 Washer .38" Std Type A XB-PM-016-03 - 2 3 20 Gearbox Hall, Outside XB-LG0663 - 1 1 21 Gearbox Gaslaet XB-LG0663 - 1 1 22 Output Gear LG0543-01 - 1 1 23 RH Fleem LG0947 - 1 1 23 RH Conventional LG0947 - 1 1 23 RH Reverse LG0947 - 1 1 23 RH Reverse LG0541-01 - 1 1 24 Input Gear LG02371-01 - 1 1 1 2	13	Pin - Spring Dia .25" x 1.5"	XB-SP-014-27	1	1	
16 Self-Tapping Screw 25"-20 x. 5" Lg XB-STS-008-11 2 9 17 Screw, Hex Cap .38"-16 x 2.25" Lg GRS XB-HIHC-050-42 1 2 18 Self-Locking Nut .38"-16 XB-SLN-012-04 2 3 19 Washer .38" Std Type A XB-PW-016-03 - 2 20 Gearbox Half, Outside XB-LG0663 - 1 21 Gearbox Gasket XB-LG0663 - 1 22 Gearbox Gasket XB-LG0428 - 1 23 Jackshaft RH - Universal LG0947 - 1 23 RH Feam LG0947 - 1 23 RH Feam LG0947 1 1 23 RH Reverse LG0947 1 1 24 Input Gear LG0541-01 - 1 25 Shft Shaft - Universal LG02051-01 - 1 27 Iseam & Conventional LG0371-01 - 1 27 Isef Cock Ball	14	Gasket	XB-LG0893	1	1	
17 Screw, Hex Cap. 38"-16 x 2.25" Lg GRS XB-HHC-050-42 1 2 18 Self-Locking Nut. 38"-16 XB-SLN-012-04 2 3 19 Washer. 38" Std Type A XB-PW-016-03 - 2 20 Gearbox Half, Outside XB-LG0663 - 1 21 Gearbox Gasket XB-LG0428 - 1 22 Output Gear LG0543-01 - 1 23 Jackshaft RH - Universal LG0947 - 1 23 RH Conventional LG0947 - 1 23 RH Reverse LG0947 1 1 23 RH Reverse LG0947 1 1 24 Input Gear LG0541-01 - 1 25 Groove Pin, Type E 0.25" x 1.50" Lg XB-GP-014-07 1 27 Ishft Shaft - Universal LG0281-01 - 1 28 Shift Lock Ball XB-4L-023-07 1 1 29 Shift Lock Ball XB-4L			XA-LG0880	1	1	
18 Self-Locking Nut. 38"-16 XB-SLM-012-04 2 3 19 Washer .38" Std Type A XB-PW-016-03 - 2 20 Gearbox Half, Outside XB-IG0663 - 1 21 Gearbox Half, Outside XB-IG0663 - 1 22 Oxfput Gear LG0543-01 - 1 23 Aktshaft RH - Universal LG0928 - 1 23 RH I-Beam LG0947 - 1 23 RH Reverse LG0947 - 1 23 RH Reverse LG0947 - 1 24 Input Gear LG0541-01 - 1 25 Shift Shaft - Universal LG0281-01 - 1 27 Iserse LG0371-01 - 1 27 Iserse LG0437 - 1 28 Shift Lock Ball XB-86-020-36 - 1 29 Shift Lock Spring XB-856-020-36 - 1 <td></td> <td></td> <td>XB-STS-008-11</td> <td>2</td> <td>9</td>			XB-STS-008-11	2	9	
19 Washer .38" Staf Type A X8-PW-016-03 - 2 20 Gearbox Half, Outside X8-IG0663 - 1 21 Gearbox Gasket X8-IG0428 - 1 22 Output Gear LG0928 - 1 23 Jackshaft RH - Universal LG0928 - 1 23 RH I-Bearn LG0947 - 1 23 RH Reverse LG0947 - 1 23 RH Reverse LG0947 - 1 24 Input Gear LG0947 - 1 25 Groove Pin, Type E 0.25" x 1.50" Lg X8-GP-014-07 - 1 26 Groove Pin, Type E 0.25" x 1.50" Lg X8-G021-01 - 1 27 Shift Shaft - Universal LG0261-01 - 1 27 Reverse LG0437 - 1 28 Shift Lock Ball X8-86-020-36 - 1 30 Idler Gear X8-LG02542-01 <td< td=""><td></td><td></td><td>XB-HHC-050-42</td><td>1</td><td>2</td></td<>			XB-HHC-050-42	1	2	
20 Gearbox Hall, Outside XB-LG0663 - 1 21 Gearbox Gasket XB-LG0428 - 1 22 Output Gear LG0543-01 - 1 23 Jackshaft RH - Universal LG0928 - 1 23 RH L-Beam LG0947 - 1 23 RH Conventional LG0947 - 1 23 RH Reverse LG0947 - 1 23 RH Reverse LG0947 - 1 24 Input Gear LG0947 - 1 24 Input Gear LG0947 - 1 26 Groove Pin, Type E 0.25" x 1.50" Lg XB-GP-014-07 - 1 27 Shift Shaft - Universal LG0937 - 1 27 Reverse LG0437 - 1 28 Shift Lock Ball XB-86-020-36 - 1 29 Shift Lock Spring XB-LG0542-01 - 1			XB-SLN-012-04	2	3	
21 Gearbox Gasket XB-LG0428 - 1 22 Output Gear LG0543-01 - 1 23 Jackshaft RH - Universal LG0943-01 - 1 23 RH I-Beam LG0947 - 1 23 RH Conventional LG0947 - 1 23 RH Reverse LG0947 - 1 23 RH Reverse LG0947 - 1 23 RH Reverse LG0947 - 1 24 Input Gear LG0947 - 1 26 Groove Pin, Type E 0.25" x 1.50" Lg XB-GP.014-07 - 1 27 Shift Shaft - Universal LG0261-01 - 1 27 Iseam & Conventional LG0371-01 - 1 28 Shift Lock Ball XB-8AL-023-07 - 1 29 Shift Lock Ball XB-8G-020-36 - 1 30 Ider Gear XB-LG0542-01 - 1	19	Washer .38" Std Type A	X8-PW-016-03	-	2	
22 Output Gear LG0543-01 - 1 23 Jackshuft RH - Universal LG0928 - 1 23 RH I-Beam LG0947 - 1 23 RH Conventional LG0947 - 1 23 RH Conventional LG0947 - 1 23 RH Conventional LG0947 - 1 23 RH Reverse LG0949 - 1 24 Input Gear LG0541-01 - 1 26 Groove Pin, Type E 0.25" x 1.50" Lg XB-GP-014-07 1 1 27 Shift Shaft - Universal LG0261-01 - 1 27 I-Beam & Conventional LG0271-01 - 1 28 Shift Lock Ball XB-BAL-023-07 - 1 29 Shift Lock Spring XB-LG0219-01 - 1 30 Idler Gear XB-LG0219-01 - 1 32 Retainer, Hex Lock LG2094 2	20	Gearbox Half, Outside	X8-LG0663		1	
23 Jackshaft RH - Universal LG0928 - 1 23 RH I-Beam LG0947 - 1 23 RH Conventional LG0947 - 1 23 RH Conventional LG0947 - 1 23 RH Conventional LG0947 - 1 23 RH Reverse LG0947 - 1 24 Input Gear LG0949 - 1 26 Groove Pin, Type E 0.25" x 1.50" Lg X8-GP-014-07 1 27 Shift Shaft - Universal LG0281-01 - 1 27 Iseam & Conventional LG0371-01 - 1 27 Reverse LG0437 - 1 28 Shift Lock Ball X8-AL-023-07 - 1 29 Shift Lock Spring X8-SPG-020-36 - 1 30 Idler Gear X8-LG0219-01 - 1 31 Spacer Bushing X8-LG02094 2 1	21	Gearbox Gasket	XB-LG0428	-	1	
23 RH I-Beam I.G0947 - 1 23 RH Conventional I.G0947-02 - 1 23 RH Reverse I.G0947-02 - 1 23 RH Reverse I.G0947-02 - 1 24 Input Gear I.G0949 - 1 24 Input Gear I.G0941-01 - 1 27 Shift Shaft - Universal I.G0261-01 - 1 27 Shift Shaft - Universal I.G0371-01 - 1 27 Reverse I.G0371-01 - 1 28 Shift Lock Ball XB-8AL-023-07 - 1 29 Shift Lock Spring XB-SPG-020-36 - 1 30 Idler Gear XB-LG0219-01 - 1 31 Spacer Bushing XB-LG0219-01 - 1 32 Retainer, Hex Lock I.G2094 2 1 33 Hex Lock Boss XB-LG0058-01 - 1	22	Output Gear	LG0543-01		1	
23 RH Conventional LG0947-02 - 1 23 RH Reverse LG0949 - 1 24 Input Gear LG0941-01 - 1 26 Groove Pin, Type E 0.25" x 1.50" Lg X8-GP-014-07 - 1 27 Shift Shaft - Universal LG0261-01 - 1 27 Ishft Shaft - Universal LG0271-01 - 1 27 Ishft Lock Ball LG0371-01 - 1 27 Ishft Lock Ball XB-8AL-023-07 - 1 28 Shift Lock Spring XB-8AL-023-07 - 1 29 Shift Lock Spring XB-SPG-020-36 - 1 30 Idler Gear XB-LG0219-01 - 1 31 Spacer Bushing XB-LG0219-01 - 1 32 Retainer, Hex Lock LG2094 2 1 33 Hex Lock Boss XB-LG0058-01 - 1 34 Shift Lock Boss XB-LG0059	23	Jackshaft RH - Universal	LG0928	-	1	
23 RH Reverse LG0949 - 1 24 Input Gear LG0541-01 - 1 26 Groove Pin, Type E 0.25" x 1.50" Lg X8-GP-014-07 - 1 27 Shift Shaft - Universal LG0201-01 - 1 27 Ishift Shaft - Universal LG0371-01 - 1 27 Ishift Shaft - Universal LG0371-01 - 1 27 Ishift Lock Ball XB-8AL-023-07 - 1 28 Shift Lock Spring XB-8FG-020-36 - 1 29 Shift Lock Spring XB-8G0219-01 - 1 30 Idler Gear XB-LG0219-01 - 1 31 Spacer Bushing XB-LG0219-01 - 1 32 Retainer, Hex Lock LG2094 2 1 33 Hex Lock Boss XB-LG0658-01 - 1 34 Shift Lock Boss XB-LG0658-01 - 1 35 Gearbox Boss, Inside Half <td>23</td> <td>RH I-Beam</td> <td>LG0947</td> <td></td> <td>1</td>	23	RH I-Beam	LG0947		1	
24 Input Gear LG0541-01 - 1 26 Groove Pin, Type E 0.25" x 1.50" Lg X8-GP-014-07 - 1 27 Shift Shaft - Universal LG0261-01 - 1 27 Ishift Shaft - Universal LG0271-01 - 1 27 Ishift Shaft - Universal LG0271-01 - 1 27 Iseam & Conventional LG0371-01 - 1 28 Shift Lock Ball X8-80-020-36 - 1 29 Shift Lock Spring X8-LG0542-01 - 1 30 Idler Gear X8-LG0542-01 - 1 31 Spacer Bushing X8-LG0542-01 - 1 32 Retainer, Hex Lock LG2094 2 1 33 Hex Lock Boss X8-LG0658-01 - 1 34 Shift Lock Boss X8-LG0658-01 - 1 35 Gearbox Boss, Inside Half X8-LG0658-01 - 1 36 Gearbox Ros	23	RH Conventional	LG0947-02		1	
26 Groove Pin, Type E 0.25" x 1.30" Lg X8-GP-014-07 1 27 Shift Shaft - Universal LG0261-01 - 1 27 I-Beam & Conventional LG0271-01 - 1 27 Reverse LG0371-01 - 1 27 Reverse LG0437 - 1 28 Shift Lock Ball X8-BAL-023-07 - 1 29 Shift Lock Spring X8-SPG-020-36 - 1 30 Idlere Gear X8-LG0542-01 - 1 31 Spacer Bushing X8-LG0542-01 - 1 32 Retainer, Hex Lock LG2094 2 1 33 Hex Lock Boss LG2095 2 1 34 Shift Lock Boss X8-LG0658-01 - 1 35 Gearbox Boss, Inside Half X8-LG0659-01 - 4 36 Gearbox Ross, Inside Half X8-LG0660 - 1 38 Sandshoe 10" X 10" X 4.50" S0616001 </td <td>23</td> <td>RH Reverse</td> <td>LG0949</td> <td></td> <td>1</td>	23	RH Reverse	LG0949		1	
27 Shift Shaft - Universal LG0261-01 - 1 27 I-Beam & Conventional LG0371-01 - 1 27 I-Beam & Conventional LG0371-01 - 1 27 Reverse LG0437 - 1 28 Shift Lock Ball XB-8AL-023-07 - 1 29 Shift Lock Spring XB-SRG-020-36 - 1 30 Idler Gear XB-LG0542-01 - 1 31 Spacer Bushing XB-LG0542-01 - 1 32 Retainer, Hex Lock LG2094 2 1 33 Hex Lock Boss LG2095 2 1 34 Shift Lock Boss XB-LG0658-01 - 1 35 Gearbox Boss, Inside Half XB-LG0659-01 - 4 36 Gearbox Boss, Inside Half XB-LG0660 - 1 38 Sandshoe 10" X 10" X 4.50" S0616001 1 1 38 Sandshoe 10" X 10" X 2.00"			LG0541-01		1	
27 I-Beam & Conventional LG0371-01 · 1 27 Reverse LG0437 · 1 28 Shift Lock Ball XB-BAL-023-07 · 1 29 Shift Lock Spring XB-SPG-020-36 · 1 30 Idler Gear XB-LG0542-01 · 1 31 Spacer Bushing XB-LG0219-01 · 1 32 Retainer, Hex Lock LG2094 2 1 33 Hex Lock Boss LG2095 2 1 34 Shift Lock Boss XB-LG0659-01 - 1 35 Gearbox Boss, Inside Half XB-LG06690 - 1 36 Gearbox Boss, Inside Half XB-LG0660 - 1 38 Sandshoe 10" X 10" X 4.50" S0616000 1 1 38 Sandshoe 10" X 10" X 2.00" S0616000 1 1	26	Groove Pin, Type E Ø.25" x 1.50" Lg	X8-GP-014-07		1	
27 Reverse LG0437 - 1 28 Shift Lock Ball X8-8AL-023-07 - 1 29 Shift Lock Spring X8-8AL-023-07 - 1 30 Idler Gear X8-L60542-01 - 1 31 Spacer Bushing X8-L60542-01 - 1 32 Retainer, Hex Lock L62094 2 1 33 Hex Lock Boss L62095 2 1 34 Shift Lock Boss X8-L60659-01 - 1 35 Gearbox Boss X8-L60659-01 - 1 36 Gearbox Boss X8-L60659-01 - 4 36 Gearbox Boss X8-L60660 - 1 38 Sandshoe 10" X 10" X 4.50" S0616000 1 1 38 Sandshoe 10" X 10" X 2.00" S0616000 1 1	27	Shift Shaft - Universal	LG0261-01		1	
28 Shift Lock Ball XB-8AL-023-07 1 29 Shift Lock Spring XB-58G-020-36 - 1 30 Idler Gear XB-LG0542-01 - 1 31 Spacer Bushing XB-LG0219-01 - 1 32 Retainer, Hex Lock LG2094 2 1 33 Hex Lock Boss LG2095 2 1 34 Shift Lock Boss XB-LG0659-01 - 1 35 Gearbox Boss XB-LG0659-01 - 1 36 Gearbox Boss XB-LG0659-01 - 4 36 Gearbox Boss XB-LG0660 - 1 38 Sandyhoe 10" X 10" X 4.50" S0616000 1 1 38 Sandyhoe 10" X 10" X 2.00" S0616000 1 1	27	I-Beam & Conventional	LG0371-01		1	
29 Shift Lock Spring X8-SPG-020-36 1 30 Idler Gear X8-LG0542-01 1 31 Spacer Bushing X8-LG0219-01 1 32 Retainer, Hex Lock LG2094 2 1 33 Hex Lock Boss LG2095 2 1 34 Shift Lock Boss X8-LG06595-01 - 1 35 Gearbox Boss X8-LG0659-01 - 4 36 Gearbox Boss X8-LG0659-01 - 4 36 Gearbox Boss X8-LG0660 - 1 38 Sandshoe 10" X 10" X 4.50" 50616000 1 1 38 Sandshoe 10" X 10" X 2.00" 50616000 1 1	27	Reverse	LG0437		1	
30 Idler Gear XB-LG0542-01 - 1 31 Spacer Bushing XB-LG0219-01 - 1 32 Retainer, Hex Lock LG2094 2 1 33 Hex Lock Boss LG2095 2 1 34 Shift Lock Boss XB-LG0659-01 - 1 35 Gearbox Boss XB-LG0659-01 - 4 36 Gearbox Boss XB-LG0650-01 - 1 38 Sandshoe 10" X 10" X 4.50" 50616000 1 1 38 Sandshoe 10" X 12" X 4.50" 50616000 1 1 38 Sandshoe 10" X 10" X 2.00" 50616000 1 1	28	Shift Lock Ball	XB-8AL-023-07		1	
31 Spacer Bushing XB-LG0219-01 - 1 32 Retainer, Hex Lock LG2094 2 1 33 Hex Lock Boss LG2095 2 1 34 Shift Lock Boss LG2095 2 1 35 Gearbox Boss XB-LG0658-01 - 1 36 Gearbox Boss, Inside Half XB-LG0659-01 - 4 36 Gearbox Boss, Inside Half XB-LG06600 - 1 38 Sandshoe 10" X 10" X 4.50" 50616001 1 1 38 Sandshoe 10" X 12" X 4.50" 50616000 1 1 38 Sandshoe 10" X 10" X 2.00" 50616008 1 1	29	Shift Lock Spring	X8-5PG-020-36		1	
32 Retainer, Hex Lock LG2094 2 1 33 Hex Lock Boss LG2095 2 1 34 Shift Lock Boss X8-LG0658-01 - 1 35 Gearbox Boss X8-LG0659-01 - 4 36 Gearbox Boss, Inside Half X8-LG0650 - 1 38 Sandshoe 10" X 10" X 4.50" 50616001 1 1 38 Sandshoe 10" X 12" X 4.50" 50616001 1 1 38 Sandshoe 10" X 12" X 4.50" 50616001 1 1	30	idler Gear	XB-LG0542-01		1	
33 Hex Lock Boss LG2095 2 1 34 Shift Lock Boss XB-LG0658-01 - 1 35 Gearbox Boss XB-LG0659-01 - 4 36 Gearbox Boss, Inside Half XB-LG0660 - 1 38 Sandshoe 10" X 10" X 4.50" 50616001 1 1 38 Sandshoe 10" X 12" X 4.50" 50616000 1 1 38 Sandshoe 10" X 10" X 2.00" 50616000 1 1			XB-LG0219-01	-	1	
34 Shift Lock Boss XB-LG0658-01 - 1 35 Gearbox Boss XB-LG0659-01 - 4 36 Gearbox Boss XB-LG0660 - 1 38 Sandshoe 10" X 10" X 4.50" 50616001 1 1 38 Sandshoe 10" X 12" X 4.50" 50616000 1 1 38 Sandshoe 10" X 10" X 2.00" 50616000 1 1	32	Retainer, Hex Lock	LG2094	2	1	
35 Gearbox Boss XB-LG0659-01 - 4 36 Gearbox Boss, Inside Half XB-LG0660 - 1 38 Sandshoe 10" X 10" X 4.50" 50616001 1 1 38 Sandshoe 10" X 12" X 4.50" 50616000 1 1 38 Sandshoe 10" X 12" X 4.50" 50616000 1 1 38 Sandshoe 10" X 10" X 2.00" 50616008 1 1	33	Hex Lock Boss	LG2095	2	1	
36 Gearbox Boss, Inside Half XB-LG0660 - 1 38 Sandshoe 10" X 10" X 4.50" 50616001 1 1 38 Sandshoe 10" X 12" X 4.50" 50616000 1 1 38 Sandshoe 10" X 12" X 4.50" 50616000 1 1 38 Sandshoe 10" X 12" X 4.50" 50616000 1 1	34	Shift Lock Boss	XB-LG0658-01	-	1	
38 Sandshoe 10" X 10" X 4.50" 50616001 1 1 38 Sandshoe 10" X 12" X 4.50" 50616000 1 1 38 Sandshoe 10" X 12" X 4.50" 50616000 1 1 38 Sandshoe 10" X 10" X 2.00" 50616008 1 1	35	Gearbox Boss	XB-LG0659-01	-	4	
38 Sandshoe 10" X 12" X 4.50" 50616000 1 1 38 Sandshoe 10" X 10" X 2.00" 50616008 1 1			XB-LG0660	-	1	
38 Sandshoe 10" X 12" X 4.50" 50616000 1 1 38 Sandshoe 10" X 10" X 2.00" 50616008 1 1			50616001	1	1	
38 Sandshoe 10" X 10" X 2.00" 50616008 1 1	38	Sandshoe 10" X 12" X 4.50"	50616000	1	1	
	38	Sandshoe 10" X 10" X 2.00"	50616008	1	1	
			50616007	1	1	

NO.	DESCRIPTION	PART NO.	SPEED	
	DESCRIPTION	PART NO.	ONE	TWO
39	Sandshoe Azle - Hollow Azle 8.50" Lg	LG0070-02	1	1
40	Screw, Hex Cap .38"-16 X .75" Lg GR5	XB-HHC-050-69	1	1
41	Cushion Foot Plate	LG0725	1	1
42	Cushion Foot Rubber	XB-LG0726	1	1
43	Bolt - Hex Head .63" -11 x 5.50"	X8-HH8-050-70	1	1
44	R.C.F. 10" Dia.	LG0718-01	1	1
44	R.C.F. 12" Dia.	LG0740-01	1	1
44	R.C.F. 10" x 10"	LG0732-01	1	1
45	Self-Locking Nut63"-11"	X8-SP0012-10	1	1
46	Bevel & Pinion Gear Repair Kit	RK-11288	1	1
47	Gear Box Repair Kit	RK-11289		1







Specifications:

Rated at 140,000 lbs. static load and 13,500 lbs. per leg lateral and longitudinal strength for extended service life, less maintenance and reduced downtime. Universal Mount. Low Speed Gear Ratio - With Low Speed Gear Ratio of 34.4 turns/inch and high speed of 4.5 turns/inch provides 50,000 lbs. lift capacity at 100 ft./lbs. input torque and quick speed to the ground. Measurement with retracted shoe is 31.188 to shaft."

Features:

Dependable Warranty - 5-year parts, 2-year labor. Exceeds AAR performance. Patented twin bulkhead floating nut reduces damage from dock-walk.

Replacement Square Cushion Foot Kit Part No. LG0048-01 Complete Set LG4001-70K

Less Hardware LG4001-70S

2 Speed LG4001-72

1 Speed LG4001-71 Gear Box Repair Kit Part No.RK-11289

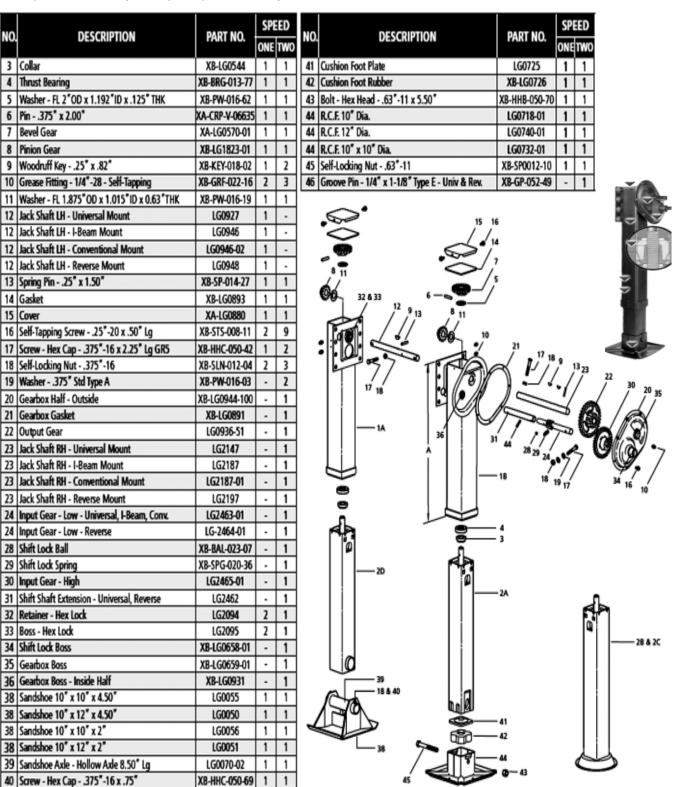
Model 51,000 Load Capacities				
Per Pair (In Ibs.)				
Ultimate Lateral &				
Static Load	longitudinal			
Over 2 Legs*	Strength			
140,000 27,000				
*\ A /' (L				

*With proper bracing.

SAF-HOLLAND "FAST GEAR" MODEL FG4000 PARTS LIST

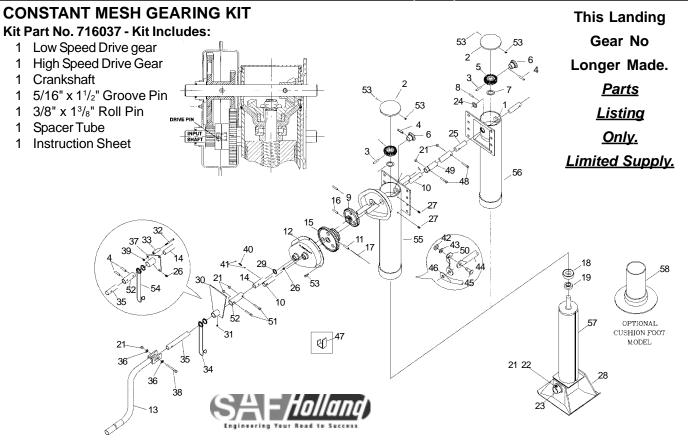
FG4000 Series

Holland's fastest speed, lightest weight, versatile landing gear designed for on highway vans reefers and other standard duty applications where frequent trailer coupling and uncoupling occur. Especially where speed to the ground is important: Grocery fleet, pick up and delivery, etc.



SAF *Hollang*



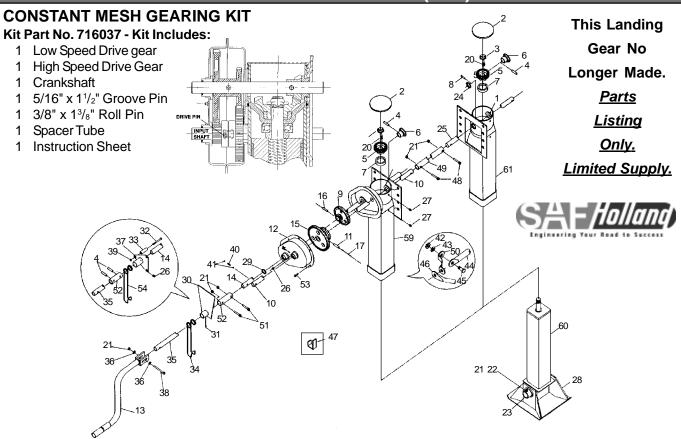


ltem	Part No.	Qty.	Description
1	724003	3	Bushing
2	750109	2	Cover
3	1402-A7	2	Locknut, 1"-14 Thin
4	725002	4	Roll Pin 3/8" x 1 ³ /8"
5	750355	2	Bevel Gear 28T
6	730011	2	Pinion, bevel, 14T
7	724000	2	Bushing - Screw
8	725000	1	Roll Pin, 5/16" x 1 ¹ /4"
9	750010	1	Gear Set, Sliding, 37/12T
10	750002	1	Shaft, Pinion
11	725003	1	Roll Pin, 3/8" x 11/2"
12	9366-3	1	Cover Assembly
13	J-27-BX-3	1	Crank
14	6943-2	1	Shaft, Crank
	6943-3	1	Shaft plated for permanent Lube
15	750009	1	Gear Set, Rigid, 26/51T
16	725000	1	Roll Pin, 5/16" x 1 ¹ /4"
17	729002	1	Spring Clip
18	T127T	2	Bearing, T127
	1102-A9	2	Bearing T151 For HD Applications
19	J4928-1	2	Collar
	J5321	2	Collar for HD Applications
20	J3237	2	Key, 1/4" x 13/16"
21	1402-A1	7	Lock Nut, 3/8"-16
22	1151-B36	2	Bolt, 3/8"-16 x 3/4"
23	9298-1	2	Axle For Sand Shoes
24	J1219	1	Washer
25	750004	1	Shaft, Pinion
26	1351-A3	1	Grease Fitting
27	1351-A7	4	Grease Fitting
28	J4514-3	2	Sand Shoe

297280001Seal30J47021Crankshaft Brkt Ass'y311351-A11Grease Fitting321151-B993Bolt, 1/4"-20 x 2'/4"3393753Spacer34J-122-B1Crank Holder357502121Shaft, Crank Extension361751-A12Washer, 3/8" Plain, Heavy379374-11Crank Bracket Assembly9374-21Crank Bracket Assembly381151-B811Bolt, Hex Head, 3/8"-16 x 2³/4"391402-A93Lock Nut, 1/4"-20407290001Spring - Detent417290012Ball - Detent421401-A48Hex Nut, 5/8"-11431752-A48Washer44101258922 Piece Brace, Adjustable451151-B178Bolt, Hex Head, 5/8"-11 x 2"46101258922 Piece Brace, Adjustable47J-71531Crank Holder481151-B42Bolt, Hex Head, 3/8"-16 x 2'/2"499260-31Intermediate Shaft, 3 Piece Adjustable10112351Intermediate Shaft, 1 piece, 68" Long50J41542Bolt, Hex Head, 3/8"-16 x 1³/4"52J32921Coupling531655-A326Screw, Hex Washer Head, 1/4"-20 x $^1/2$ "5468661Crank Holder59N/A1 <th>ltem</th> <th>Part No.</th> <th>Qty.</th> <th>Description</th>	ltem	Part No.	Qty.	Description
311351-A11Grease Fitting321151-B993Bolt, 1/4"-20 x 2'/4"3393753Spacer34J-122-B1Crank Holder357502121Shaft, Crank Extension361751-A12Washer, 3/8" Plain, Heavy379374-11Crank Bracket Assembly9374-21Crank Bracket Assembly9381151-B811Bolt, Hex Head, 3/8"-16 x 2³/4"391402-A93Lock Nut, 1/4"-20407290001Spring - Detent417290012Ball - Detent421401-A48Hex Nut, 5/8"-11431752-A48Washer44101258922 Piece Brace, Adjustable451151-B178Bolt, Hex Head, 3/8"-16 x 2'/2"46101258922 Piece Brace, Adjustable47J-71531Crank Holder481151-B42Bolt, Hex Head, 3/8"-16 x 2'/2"499260-31Intermediate Shaft, 1 piece, 68" Long50J41542Bolt, Hex Head, 3/8"-16 x 1'/2"48902Brace Ear, For Round LegJ48902Brace Ear, For Square Leg (not shown)511151-B12Bolt, Hex Head, 3/8"-16 x 1'/4"52J32921Coupling531655-A326Screw, Hex Washer Head, 1/4"-20 x 1/2"5468661Crank Holder59 <td< td=""><td>29</td><td>728000</td><td>1</td><td>Seal</td></td<>	29	728000	1	Seal
321151-B993Bolt, $1/4"-20 \times 2^{1}/4"$ 3393753Spacer34J-122-B1Crank Holder357502121Shaft, Crank Extension361751-A12Washer, $3/8"$ Plain, Heavy379374-11Crank Bracket Assembly9374-21Crank Bracket Assembly9374-21Crank Bracket Assembly381151-B811Bolt, Hex Head, $3/8"-16 \times 2^{3}/4"$ 391402-A93Lock Nut, $1/4"-20$ 407290001Spring - Detent417290012Ball - Detent421401-A48Hex Nut, $5/8"-11$ 431752-A48Washer44101258922 Piece Brace, Adjustable451151-B178Bolt, Hex Head, $5/8"-11 \times 2"$ 46101258922 Piece Brace, Adjustable47J-71531Crank Holder481151-B42Bolt, Hex Head, $3/8"-16 \times 2^{1}/2"$ 499260-31Intermediate Shaft, 1 piece, 68" Long50J41542Brace ear, For Round LegJ48902Brace Ear, For Square Leg (not shown)511151-B12Bolt, Hex Head, $3/8"-16 \times 1^{3}/4"$ 52J32921Coupling531655-A326Screw, Hex Washer Head, $1/4"-20 \times 1/2"$ 5468661Crank Holder59N/A1Upper Leg, 2 Speed, Round </td <td>30</td> <td>J4702</td> <td>1</td> <td>Crankshaft Brkt Ass'y</td>	30	J4702	1	Crankshaft Brkt Ass'y
3393753Spacer34J-122-B1Crank Holder357502121Shaft, Crank Extension361751-A12Washer, 3/8" Plain, Heavy379374-11Crank Bracket Assembly9374-21Crank Bracket Assembly381151-B811Bolt, Hex Head, 3/8"-16 x $2^{3}/_{4}$ "391402-A93Lock Nut, 1/4"-20407290001Spring - Detent417290012Ball - Detent421401-A48Hex Nut, 5/8"-11431752-A48Washer44101258922 Piece Brace, Adjustable451151-B178Bolt, Hex Head, 5/8"-11 x 2"46101258922 Piece Brace, Adjustable47J-71531Crank Holder481151-B42Bolt, Hex Head, 3/8"-16 x 21/2"499260-31Intermediate Shaft, 1 piece, 68" Long50J41542Bolt, Hex Head, 3/8"-16 x 13/4"52J32921Coupling531655-A326Screw, Hex Washer Head, 1/4"-20 x $1/2$ "5468661Crank Holder59N/A1Upper Leg, 2 Speed, Round60N/A1Lower Leg, Round	31	1351-A1	1	Grease Fitting
34 J-122-B 1 Crank Holder 35 750212 1 Shaft, Crank Extension 36 1751-A1 2 Washer, 3/8" Plain, Heavy 37 9374-1 1 Crank Bracket Assembly 9374-2 1 Crank Bracket Assembly 38 1151-B81 1 Bolt, Hex Head, 3/8"-16 x $2^{3}/4"$ 39 1402-A9 3 Lock Nut, 1/4"-20 40 729000 1 Spring - Detent 41 729001 2 Ball - Detent 42 1401-A4 8 Hex Nut, 5/8"-11 43 1752-A4 8 Washer 44 1012589 2 2 Piece Brace, Adjustable 45 1151-B17 8 Bolt, Hex Head, 5/8"-11 x 2" 46 1012589 2 2 Piece Brace, Adjustable 47 J-7153 1 Crank Holder 48 1151-B4 2 Bolt, Hex Head, 3/8"-16 x $2^{1/2"}$ 49 9260-3 1 Intermediate Shaft, 1 piece, 68" Long 50 J4154 2 Brace Ear, For Round Leg	32	1151-B99	3	Bolt, 1/4"-20 x 2 ¹ / ₄ "
357502121Shaft, Crank Extension361751-A12Washer, 3/8" Plain, Heavy379374-11Crank Bracket Assembly9374-21Crank Bracket Assembly381151-B811Bolt, Hex Head, 3/8"-16 x $2^{3}/4"$ 391402-A93Lock Nut, 1/4"-20407290001Spring - Detent417290012Ball - Detent421401-A48Hex Nut, 5/8"-11431752-A48Washer44101258922 Piece Brace, Adjustable451151-B178Bolt, Hex Head, 5/8"-11 x 2"46101258922 Piece Brace, Adjustable47J-71531Crank Holder481151-B42Bolt, Hex Head, 3/8"-16 x $2^{1/2}$ "499260-31Intermediate Shaft, 3 Piece Adjustable10112351Intermediate Shaft, 1 piece, 68" Long50J41542Brace Ear, For Round LegJ48902Brace Ear, For Square Leg (not shown)511151-B12Bolt, Hex Head, 3/8"-16 x $1^{3}/4"$ 52J32921Coupling531655-A326Screw, Hex Washer Head, $1/4"-20 x ^{1/2}"$ 5468661Crank Holder59N/A1Upper Leg, 2 Speed, Round60N/A1Lower Leg, Round	33	9375	3	Spacer
361751-A12Washer, 3/8" Plain, Heavy379374-11Crank Bracket Assembly9374-21Crank Bracket Assembly381151-B811Bolt, Hex Head, 3/8"-16 x $2^3/4$ "391402-A93Lock Nut, 1/4"-20407290001Spring - Detent417290012Ball - Detent421401-A48Hex Nut, 5/8"-11431752-A48Washer44101258922 Piece Brace, Adjustable451151-B178Bolt, Hex Head, 5/8"-11 x 2"46101258922 Piece Brace, Adjustable47J-71531Crank Holder481151-B42Bolt, Hex Head, 3/8"-16 x 21/2"499260-31Intermediate Shaft, 3 Piece Adjustable10112351Intermediate Shaft, 1 piece, 68" Long50J41542Brace Ear, For Round LegJ48902Brace Ear, For Square Leg (not shown)511151-B12Bolt, Hex Head, 3/8"-16 x $1^3/4$ "52J32921Coupling531655-A326Screw, Hex Washer Head, $1/4"-20 x 1/2$ "5468661Crank Holder59N/A1Upper Leg, 2 Speed, Round60N/A1Lower Leg, Round	34	J-122-B	1	Crank Holder
379374-11Crank Bracket Assembly9374-21Crank Bracket Assembly381151-B811Bolt, Hex Head, 3/8"-16 x $2^3/4$ "391402-A93Lock Nut, 1/4"-20407290001Spring - Detent417290012Ball - Detent421401-A48Hex Nut, 5/8"-11431752-A48Washer44101258922 Piece Brace, Adjustable451151-B178Bolt, Hex Head, 5/8"-11 x 2"46101258922 Piece Brace, Adjustable47J-71531Crank Holder481151-B42Bolt, Hex Head, 3/8"-16 x 21/2"499260-31Intermediate Shaft, 3 Piece Adjustable10112351Intermediate Shaft, 1 piece, 68" Long50J41542Brace Ear, For Round LegJ48902Brace Ear, For Square Leg (not shown)511151-B12Bolt, Hex Head, 3/8"-16 x 13/4"52J32921Coupling531655-A326Screw, Hex Washer Head, 1/4"-20 x $1/2$ "5468661Crank Holder59N/A1Upper Leg, 2 Speed, Round60N/A1Lower Leg, Round	35	750212	1	Shaft, Crank Extension
9374-21Crank Bracket Assembly381151-B811Bolt, Hex Head, $3/8"-16 \ge 2^3/4"$ 391402-A93Lock Nut, $1/4"-20$ 407290001Spring - Detent417290012Ball - Detent421401-A48Hex Nut, $5/8"-11$ 431752-A48Washer44101258922 Piece Brace, Adjustable451151-B178Bolt, Hex Head, $5/8"-11 \ge 2"$ 46101258922 Piece Brace, Adjustable47J-71531Crank Holder481151-B42Bolt, Hex Head, $3/8"-16 \ge 2^{1/2"}$ 499260-31Intermediate Shaft, 3 Piece Adjustable10112351Intermediate Shaft, 1 piece, 68" Long50J41542Brace Ear, For Round LegJ48902Brace Ear, For Square Leg (not shown)511151-B1252J32921531655-A3265Screw, Hex Washer Head, $1/4"-20 \ge 1/2"$ 546866159N/A160N/A15468060N/A546805535535535635735845915468661Crank Holder5911501151	36	1751-A1	2	Washer, 3/8" Plain, Heavy
38 1151-B81 1 Bolt, Hex Head, $3/8"-16 \ge 2^3/4"$ 39 1402-A9 3 Lock Nut, $1/4"-20$ 40 729000 1 Spring - Detent 41 729001 2 Ball - Detent 42 1401-A4 8 Hex Nut, $5/8"-11$ 43 1752-A4 8 Washer 44 1012589 2 2 Piece Brace, Adjustable 45 1151-B17 8 Bolt, Hex Head, $5/8"-11 \ge 2"$ 46 1012589 2 2 Piece Brace, Adjustable 47 J-7153 1 Crank Holder 48 1151-B4 2 Bolt, Hex Head, $3/8"-16 \ge 2^{1/2"}$ 49 9260-3 1 Intermediate Shaft, 3 Piece Adjustable 1011235 1 Intermediate Shaft, 1 piece, 68" Long 50 J4154 2 Brace ear, For Round Leg J4890 2 Brace Ear, For Square Leg (not shown) 51 1151-B1 2 Bolt, Hex Head, $3/8"-16 \ge 1^3/4"$ 52 J3292 1 Coupling 53 1655-A32 6 Screw,	37	9374-1	1	Crank Bracket Assembly
39 1402-A9 3 Lock Nut, 1/4"-20 40 729000 1 Spring - Detent 41 729001 2 Ball - Detent 42 1401-A4 8 Hex Nut, 5/8"-11 43 1752-A4 8 Washer 44 1012589 2 2 Piece Brace, Adjustable 45 1151-B17 8 Bolt, Hex Head, 5/8"-11 x 2" 46 1012589 2 2 Piece Brace, Adjustable 47 J-7153 1 Crank Holder 48 1151-B4 2 Bolt, Hex Head, 3/8"-16 x 2 ¹ / ₂ " 49 9260-3 1 Intermediate Shaft, 3 Piece Adjustable 1011235 1 Intermediate Shaft, 1 piece, 68" Long 50 J4154 2 Brace ear, For Round Leg J4890 2 Brace Ear, For Square Leg (not shown) 51 1151-B1 2 Bolt, Hex Head, 3/8"-16 x 1 ³ / ₄ " 52 J3292 1 Coupling 53 1655-A32 6 Screw, Hex Washer Head, 1/4"-20 x ¹ / ₂ " 54 6866 1 Crank Hol		9374-2	1	Crank Bracket Assembly
407290001Spring - Detent417290012Ball - Detent421401-A48Hex Nut, 5/8"-11431752-A48Washer44101258922 Piece Brace, Adjustable451151-B178Bolt, Hex Head, 5/8"-11 x 2"46101258922 Piece Brace, Adjustable47J-71531Crank Holder481151-B42Bolt, Hex Head, 3/8"-16 x $2^{1/2}$ "499260-31Intermediate Shaft, 3 Piece Adjustable10112351Intermediate Shaft, 1 piece, 68" Long50J41542Brace ear, For Round LegJ48902Brace Ear, For Square Leg (not shown)511151-B12Bolt, Hex Head, 3/8"-16 x $1^{3}/4$ "52J32921Coupling531655-A326Screw, Hex Washer Head, $1/4"-20 x ^{1/2}$ "5468661Crank Holder59N/A1Upper Leg, 2 Speed, Round60N/A1Lower Leg, Round	38	1151-B81	1	Bolt, Hex Head, 3/8"-16 x 2 ³ / ₄ "
41 729001 2 Ball - Detent 42 1401-A4 8 Hex Nut, 5/8"-11 43 1752-A4 8 Washer 44 1012589 2 2 Piece Brace, Adjustable 45 1151-B17 8 Bolt, Hex Head, 5/8"-11 x 2" 46 1012589 2 2 Piece Brace, Adjustable 47 J-7153 1 Crank Holder 48 1151-B4 2 Bolt, Hex Head, 3/8"-16 x 2 ¹ / ₂ " 49 9260-3 1 Intermediate Shaft, 3 Piece Adjustable 1011235 1 Intermediate Shaft, 1 piece, 68" Long 50 J4154 2 Brace ear, For Round Leg J4890 2 Brace Ear, For Square Leg (not shown) 51 1151-B1 2 Bolt, Hex Head, 3/8"-16 x 1 ³ / ₄ " 52 J3292 1 Coupling 53 1655-A32 6 Screw, Hex Washer Head, 1/4"-20 x 1 ¹ / ₂ " 54 6866 1 Crank Holder 59 N/A 1 Upper Leg, 2 Speed, Round 60 N/A 1 Lower Leg,	39	1402-A9	3	Lock Nut, 1/4"-20
42 1401-A4 8 Hex Nut, 5/8"-11 43 1752-A4 8 Washer 44 1012589 2 2 Piece Brace, Adjustable 45 1151-B17 8 Bolt, Hex Head, 5/8"-11 x 2" 46 1012589 2 2 Piece Brace, Adjustable 47 J-7153 1 Crank Holder 48 1151-B4 2 Bolt, Hex Head, 3/8"-16 x 2 ¹ / ₂ " 49 9260-3 1 Intermediate Shaft, 3 Piece Adjustable 1011235 1 Intermediate Shaft, 1 piece, 68" Long 50 J4154 2 Brace ear, For Round Leg J4890 2 Brace Ear, For Square Leg (not shown) 51 1151-B1 2 Bolt, Hex Head, 3/8"-16 x 1 ³ / ₄ " 52 J3292 1 Coupling 53 1655-A32 6 Screw, Hex Washer Head, 1/4"-20 x 1/ ₂ " 54 6866 1 Crank Holder 59 N/A 1 Upper Leg, 2 Speed, Round 60 N/A 1 Lower Leg, Round	40	729000	1	Spring - Detent
43 1752-A4 8 Washer 44 1012589 2 2 Piece Brace, Adjustable 45 1151-B17 8 Bolt, Hex Head, 5/8"-11 x 2" 46 1012589 2 2 Piece Brace, Adjustable 47 J-7153 1 Crank Holder 48 1151-B4 2 Bolt, Hex Head, 3/8"-16 x 2 ¹ / ₂ " 49 9260-3 1 Intermediate Shaft, 3 Piece Adjustable 1011235 1 Intermediate Shaft, 1 piece, 68" Long 50 J4154 2 Brace ear, For Round Leg J4890 2 Brace Ear, For Square Leg (not shown) 51 1151-B1 2 Bolt, Hex Head, 3/8"-16 x 1 ³ / ₄ " 52 J3292 1 Coupling 53 1655-A32 6 Screw, Hex Washer Head, 1/4"-20 x 1/ ₂ " 54 6866 1 Crank Holder 59 N/A 1 Upper Leg, 2 Speed, Round 60 N/A 1 Lower Leg, Round	41	729001	2	Ball - Detent
$ \begin{array}{rrrrrrrrrrrrrrrrrrrrrrrrrrrrrrr$	42	1401-A4	8	Hex Nut, 5/8"-11
45 1151-B17 8 Bolt, Hex Head, 5/8"-11 x 2" 46 1012589 2 2 Piece Brace, Adjustable 47 J-7153 1 Crank Holder 48 1151-B4 2 Bolt, Hex Head, 3/8"-16 x 21/2" 49 9260-3 1 Intermediate Shaft, 3 Piece Adjustable 1011235 1 Intermediate Shaft, 1 piece, 68" Long 50 J4154 2 Brace ear, For Round Leg J4890 2 Brace Ear, For Square Leg (not shown) 51 1151-B1 2 Bolt, Hex Head, 3/8"-16 x 1 ³ /4" 52 J3292 1 Coupling 53 1655-A32 6 Screw, Hex Washer Head, 1/4"-20 x 1/2" 54 6866 1 Crank Holder 59 N/A 1 Upper Leg, 2 Speed, Round 60 N/A 1 Lower Leg, Round	43	1752-A4		Washer
46 1012589 2 2 Piece Brace, Adjustable 47 J-7153 1 Crank Holder 48 1151-B4 2 Bolt, Hex Head, 3/8"-16 x 21/2" 49 9260-3 1 Intermediate Shaft, 3 Piece Adjustable 1011235 1 Intermediate Shaft, 1 piece, 68" Long 50 J4154 2 Brace ear, For Round Leg J4890 2 Brace Ear, For Square Leg (not shown) 51 1151-B1 2 Bolt, Hex Head, 3/8"-16 x 1 ³ /4" 52 J3292 1 Coupling 53 1655-A32 6 Screw, Hex Washer Head, 1/4"-20 x 1/2" 54 6866 1 Crank Holder 59 N/A 1 Upper Leg, 2 Speed, Round 60 N/A 1 Lower Leg, Round	44	1012589	2	2 Piece Brace, Adjustable
47 J-7153 1 Crank Holder 48 1151-B4 2 Bolt, Hex Head, 3/8"-16 x 21/2" 49 9260-3 1 Intermediate Shaft, 3 Piece Adjustable 1011235 1 Intermediate Shaft, 1 piece, 68" Long 50 J4154 2 Brace ear, For Round Leg J4890 2 Brace Ear, For Square Leg (not shown) 51 1151-B1 2 Bolt, Hex Head, 3/8"-16 x 1 ³ /4" 52 J3292 1 Coupling 53 1655-A32 6 Screw, Hex Washer Head, 1/4"-20 x 1/2" 54 6866 1 Crank Holder 59 N/A 1 Upper Leg, 2 Speed, Round 60 N/A 1 Lower Leg, Round	45	1151-B17	8	Bolt, Hex Head, 5/8"-11 x 2"
48 1151-B4 2 Bolt, Hex Head, 3/8"-16 x 21/2" 49 9260-3 1 Intermediate Shaft, 3 Piece Adjustable 1011235 1 Intermediate Shaft, 1 piece, 68" Long 50 J4154 2 Brace ear, For Round Leg J4890 2 Brace Ear, For Square Leg (not shown) 51 1151-B1 2 Bolt, Hex Head, 3/8"-16 x 1 ³ /4" 52 J3292 1 Coupling 53 1655-A32 6 Screw, Hex Washer Head, 1/4"-20 x 1/2" 54 6866 1 Crank Holder 59 N/A 1 Upper Leg, 2 Speed, Round 60 N/A 1 Lower Leg, Round	46			2 Piece Brace, Adjustable
49 9260-3 1 Intermediate Shaft, 3 Piece Adjustable 1011235 1 Intermediate Shaft, 1 piece, 68" Long 50 J4154 2 Brace ear, For Round Leg J4890 2 Brace Ear, For Square Leg (not shown) 51 1151-B1 2 Bolt, Hex Head, 3/8"-16 x 1 ³ /4" 52 J3292 1 Coupling 53 1655-A32 6 Screw, Hex Washer Head, 1/4"-20 x ¹ / ₂ " 54 6866 1 Crank Holder 59 N/A 1 Upper Leg, 2 Speed, Round 60 N/A 1 Lower Leg, Round	47	J-7153	1	Crank Holder
1011235 1 Intermediate Shaft, 1 piece, 68" Long 50 J4154 2 Brace ear, For Round Leg J4890 2 Brace Ear, For Square Leg (not shown) 51 1151-B1 2 Bolt, Hex Head, 3/8"-16 x 1³/4" 52 J3292 1 Coupling 53 1655-A32 6 Screw, Hex Washer Head, 1/4"-20 x 1/2" 54 6866 1 Crank Holder 59 N/A 1 Upper Leg, 2 Speed, Round 60 N/A 1 Lower Leg, Round	48	1151-B4	2	Bolt, Hex Head, 3/8"-16 x 2 ¹ / ₂ "
50 J4154 2 Brace ear, For Round Leg J4890 2 Brace Ear, For Square Leg (not shown) 51 1151-B1 2 Bolt, Hex Head, 3/8"-16 x 1 ³ /4" 52 J3292 1 Coupling 53 1655-A32 6 Screw, Hex Washer Head, 1/4"-20 x 1/2" 54 6866 1 Crank Holder 59 N/A 1 Upper Leg, 2 Speed, Round 60 N/A 1 Lower Leg, Round	49	9260-3		Intermediate Shaft, 3 Piece Adjustable
J4890 2 Brace Ear, For Square Leg (not shown) 51 1151-B1 2 Bolt, Hex Head, 3/8"-16 x 1 ³ /4" 52 J3292 1 Coupling 53 1655-A32 6 Screw, Hex Washer Head, 1/4"-20 x 1/2" 54 6866 1 Crank Holder 59 N/A 1 Upper Leg, 2 Speed, Round 60 N/A 1 Lower Leg, Round		1011235	1	Intermediate Shaft, 1 piece, 68" Long
51 1151-B1 2 Bolt, Hex Head, 3/8"-16 x 1 ³ /4" 52 J3292 1 Coupling 53 1655-A32 6 Screw, Hex Washer Head, 1/4"-20 x 1/2" 54 6866 1 Crank Holder 59 N/A 1 Upper Leg, 2 Speed, Round 60 N/A 1 Lower Leg, Round	50	J4154	2	Brace ear, For Round Leg
52 J3292 1 Coupling 53 1655-A32 6 Screw, Hex Washer Head, 1/4"-20 x 1/2" 54 6866 1 Crank Holder 59 N/A 1 Upper Leg, 2 Speed, Round 60 N/A 1 Lower Leg, Round		J4890		Brace Ear, For Square Leg (not shown)
53 1655-A32 6 Screw, Hex Washer Head, 1/4"-20 x 1/2" 54 6866 1 Crank Holder 59 N/A 1 Upper Leg, 2 Speed, Round 60 N/A 1 Lower Leg, Round	51	1151-B1	2	Bolt, Hex Head, 3/8"-16 x 1 ³ / ₄ "
54 6866 1 Crank Holder 59 N/A 1 Upper Leg, 2 Speed, Round 60 N/A 1 Lower Leg, Round	52	J3292	1	Coupling
59 N/A 1 Upper Leg, 2 Speed, Round 60 N/A 1 Lower Leg, Round	53	1655-A32	6	Screw, Hex Washer Head, 1/4"-20 x 1/2"
60 N/A 1 Lower Leg, Round	54	6866	1	Crank Holder
	59	N/A	1	Upper Leg, 2 Speed, Round
61 N/A 2 Upper Leg, 1 Speed, Round	60	N/A	1	Lower Leg, Round
	61	N/A	2	Upper Leg, 1 Speed, Round

260

AUSTIN-WESTRAN LIFT-PAK SQUARE (LPS) LANDING GEAR



ltem	Part No.	Qty.	Description
1	724003	3	Bushing
2	750109	2	Cover
3	1402-A7	2	Locknut, 1"-14 Thin
4	725002	4	Roll Pin 3/8" x 1 ³ /8"
5	750355	2	Bevel Gear 28T
6	730011	2	Pinion, bevel, 14T
7	724000	2	Bushing - Screw
8	725000	1	Roll Pin, 5/16" x 1 ¹ /4"
9	750010	1	Gear Set, Sliding, 37/12T
10	750002	1	Shaft, Pinion
11	725003	1	Roll Pin, 3/8" x 1 ¹ /2"
12	9366-3	1	Cover Assembly
13	J-27-BX-3	1	Crank
14	6943-2	1	Shaft, Crank
	6943-3	1	Shaft plated for permanent Lube
15	750009	1	Gear Set, Rigid, 26/51T
16	725000	1	Roll Pin, 5/16" x 1 ¹ /4"
17	729002	1	Spring Clip
18	T127-T	2	Bearing, T127
	1102-A9	2	Bearing T151 For HD Applications
19	J4928-1	2	Collar
	J5321	2	Collar for HD Applications
20	J3237	2	Key, 1/4" x 13/16"
21	1402-A1	7	Lock Nut, 3/8"-16
22	1151-B36	2	Bolt, 3/8"-16 x 3/4"
23	9298-1	2	Axle For Sand Shoes
24	J1219	1	Washer
25	750004	1	Shaft, Pinion
26	1351-A3	1	Grease Fitting
27	1351-A7	4	Grease Fitting
28	J4514-3	2	Sand Shoe

ltem	Part No.	Qty.	Description	
29	728000	1	Seal	
30	J4702	1	Crankshaft Brkt Ass'y	
31	1351-A1	1	Grease Fitting	
32	1151-B99	3	Bolt, 1/4"-20 x 2 ¹ / ₄ "	
33	9375	3	Spacer	
34	J-122-B	1	Crank Holder	
35	750212	1	Shaft, Crank Extension	
36	1751-A1	2	Washer, 3/8" Plain, Heavy	
37	9374-1	1	Crank Bracket Assembly	
	9374-2	1	Crank Bracket Assembly	
38	1151-B81	1	Bolt, Hex Head, 3/8"-16 x 2 ³ / ₄ "	
39	1402-A9	3	Lock Nut, 1/4"-20	
40	729000	1	Spring - Detent	
41	729001	2	Ball - Detent	
42	1401-A4	8	Hex Nut, 5/8"-11	
43	1752-A4	8	Washer	
44	1012589	2	2 Piece Brace, Adjustable	
45	1151-B17	8	Bolt, Hex Head, 5/8"-11 x 2"	
46	1012589	2	2 Piece Brace, Adjustable	
47	J-7153	1	Crank Holder	
48	1151-B4	2	Bolt, Hex Head, 3/8"-16 x 21/2"	
49	9260-3	1	Intermediate Shaft, 3 Piece Adjustable	
	1011235	1	Intermediate Shaft, 1 piece, 68" Long	
50	J4154	2	Brace ear, For Round Leg	
	J4890	2	Brace Ear, For Square Leg (not shown)	
51	1151-B1	2	Bolt, Hex Head, 3/8"-16 x 1 ³ / ₄ "	
52	J3292	1	Coupling	
53	1655-A32	6	Screw, Hex Washer Head, 1/4"-20 x 1/2"	
54	6866	1	Crank Holder	
59	N/A	1	Upper Leg, 2 Speed, Square	
60	N/A	1	Lower Leg, Square	
61	N/A	2	Upper Leg, 1 Speed Square	



JOST PART NUMBERS AND SPECIFICATIONS

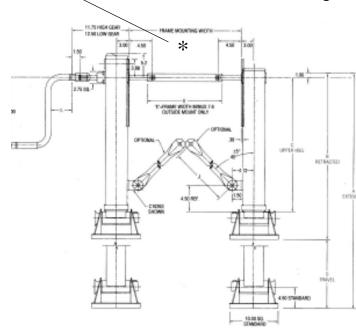


Model A400 Square Leg Outside Mount						
	Leg Set 2 Speed 1 Speed					
Leg Set	Less	Leg	Leg	Leg		
Complete	Hardware	Part No.	Part No.	Travel	Footware	
A400-G-17K	A400-G-17S	A400-G-17RH	A400-G-17LH	17"	10" x 10" Cushion Foot	
A400-T-17K	A400-T-17S	A400-T-17RH	A400-T-17LH	17"	10" x 10" x 4 ¹ / ₂ " Sand Shoes	
A400-T-19K	A400-T-19S	A400-T-19RH	A400-T-19LH	19"	10" x 10" x 4 ¹ / ₂ " Sand Shoes	
Model A401 Square Leg Inside Mount						
A401-G3-17K	A401-G3-17S	A401-G3-17RH	A401-G3-17LH	17"	Low Profile Cushion Foot	
A401-T-14K	A401-T-14S	A401-T-14RH	A401-T-14LH	14"	10" x 10" x 4 ¹ / ₂ " Sand Shoes	
A401-T-17K	A401-T-17S	A401-T-17RH	A401-T-17LH	17"	10" x 10" x 4 ¹ / ₂ " Sand Shoes	
A401-T1-17K	A401-T1-17S	A401-T1-17RH	A401-T1-17LH	17"	10" x 10" x 2" Sand Shoes	

Jost landing gear meet all AAR and TTMA specifications

*Note 1: The gearside leg is taller than the non-gearside leg by 2.79" in overall length of the entire housing. **Note 2 - The inside mount legs come with a shorter cross-shaft.

253



Specifications:

Gearing:	3.5 turns to the inch in high gear
	32 turns to the inch in low gear.
Weight:	177 pounds (Cushion Foot model)

- 188 pounds (Sandshoe model)
- **Certification**: Fleetcraft models meet and/or exceed all TTMA/AAR specifications.

Features:

 Mount:
 All mounts available, universal, inside or outside trailer frame.

 Gearbox:
 No external gearbox! The gearing mechanism is an integral part of one sturdy leg column-streamlined and protected from road wear.

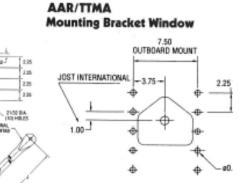
 Legs:
 Nonlinear analysis was employed to determine the optimum grade of high strength low alloy steel for the landing gear.

 Finite analysis yielded the ideal shape.



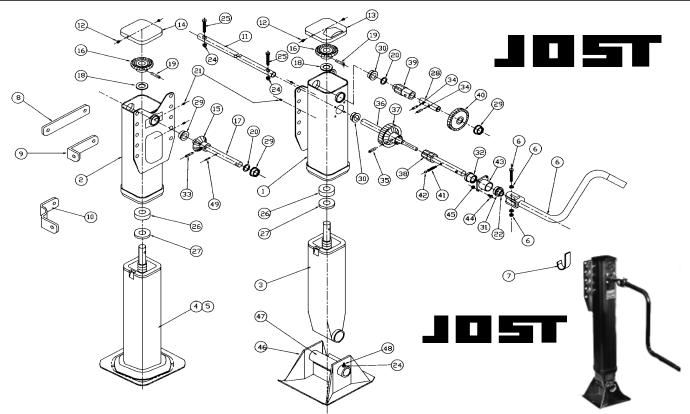
5-Year Warranty!

When properly applied and installed, these legs are warrented to be free of defects in materials and workmanship under normal use and service for a period of five years.



Load Capacities Per Pair: -at 100 ft. Ibs input torque						
	Lifting Capacity: 50,000 lbs.					
	Static Load Capacity: 160,000 lbs.					
S	ide Load Ca		000 lbs.			
	Travel Option Dimensions:					
D	A	B	С			
Travel	Extended	Retracted	Upper Hsg.			
14"	42 ⁵ /8"	285/8"	21 ⁵ / ₁₆ "			
17"	485/8"	31 ⁵ / ₈ "	24 ⁵ / ₁₆ "			
19"	52⁵/ ₈ "	335/8"	26 ⁵ / ₁₆ "			

JOST LANDING GEAR



ltem	Part No.	Qty.	Description
1	See Table	1	Outer Housing, 2 Speed
2	See Table	1	Outer Housing, 1 Speed
3	See Table	2	Inner Leg Ass'y, Standard
4	See Table	2	Inner Leg Ass'y, 10" Cushion
5	See Table	2	Inner Leg Ass'y, 12 " Cushion
6	C10067.2	1	Standard Craml w/Hardware
7	B10261	1	Crank hanger
8	C10262	2	Brace Lug, Flat
9	C10263	2	Brace Lug - 90 Degree
10	C10108	2	Brace Lug - W
11	B10066	1	Intermediate Cross Shaft
12	A10059.1	4	Cover Screw
13	C10217	1	Cover - 2 Speed
14	C10259	1	Cover - 1 Speed
15	C10177	1	Pinion Gear
16	C10155	2	Bevel Gear
17	B10130	1	Pinion Shaft - 1 Speed
18	A10102	2	Thrust Washer
19	A10052.3	2	Grooved Pin
20	A10218	2	Spacer Washer
21	A10040	4	Grease Fitting
22	A10283	1	Grease Seal
23	C10209	4	Strut Brace (not shown)
24	A10038.7	4	Self Locking Nut
25	A10037.1	2	Cross Shaft Bolt - 3/8" x 2" Gr5
26	A10033	2	Thrust Bearing

ltem	Part No.	Qty.	Description
27	A10101	2	Collar
28	A10212	1	Output Shaft
29	A10255	3	Bushing
30	A10255	2	Bushing
31	A10249	1	Detent Bushing
32	A10247	1	Bushing
33	A10054.3	1	Roll Pin - 3/8" x 1 ¹ / ₂ "
34	A10260.1	2	Spiral Pin
35	A10054.7	1	Roll Pin - 3/8" x 1 ³ / ₄ "
36	B10236	1	Output Cluster Shaft
37	C10234	1	Output Cluster gear
38	C10233	1	Input Gear Shaft
39	C10078	1	Output Spur Gear
40	C10085	1	Input Spur Gear
41	A10049	1	Detent Spring
42	A10048	2	Detent Ball
43	B10229S	1	Shift Housing
44	A10230	4	Shift Housing Bolt
45	A10038.6	4	Self Locking Nut
46	C10035	2	Shoe - 10" x 10" x 4 ¹ / ₂ " Standard
46	C10135	2	Shoe - 10" x 10" x 2"
46	C10256	2	Shoe - 10" x 12" x 4 ¹ / ₂ "
46	C10257	2	Shoe - 10" x 12" x 2"
47	B10036	2	Shoe Axle
48	A10037.3	2	Hex head Bolt
49	A10054.6	2	Roll Pin - 1/4" x 1 ¹ / ₄ "

	COMPONENT ASSEMBLIES TABLE				
		Part No.			
Item	14" Travel	17" travel	19" travel	Description	
1	D10201.1	D10201.2	D10201.3	Outer Housing, 2 Speed	
2	D10116.1	D10116.2	D10116.3	Outer Housing, 1 Speed	
3	C10140.1	C10140.2	C10140.3	Inner Leg Ass'y, Standard	
4	C10146.1	C10146.2	C10146.3	Inner Leg Ass'y - 10" Cushion	
5	C10254.1	C10254.2	C10254.3	Inner Leg Ass'y - 12" Cushion	



SHOE REPAIR KIT FOR 10" SQ. CUSH FOOT Part No. C10717K Consists of: B10148 rubber cushion,

B10149 retainer plate, C10145.1 housing (2), C10150 base (10")

FABRICATED LANDING GEAR PARTS

Ground

to Axle Center

4-1/2"

4-1/2"

2-1/2"

4-1/2"

4-1/2"

4-1/2"

2-1/2"

3-5/8"

1-3/4"

4-3/8"

4-3/8"

2-1/2"

Gussets

Single

Single

Single

Single

Double

Double

None

None

None

Double

Double

None

 SANDSHOES:
STANDARD
AND SPECIAL USE
 Part No.
 Pad Size

 1011225
 10" X 10"

 1011226
 10" X 12"

 1011227
 12" X 12"

 1011228
 12" X 12"

 1011229
 12" X 12"

1011230

1011231

1011303

1011310

1011338

1011339

J4836-3

10" X 12"

10" X 12"

4.5" X 7"

10" X 10"

10" X 10"

12" X 12"

10" X 10"



9

SAND SHOE AXLES All axles include collar assemby, except solid axles which have cotter pin and washer.



Part No.	Description	Length	Comment
1011218	Dolly Wheel Axle	15-3/8"	For wheel app.
1011219	Sand Shoe Axle	14-7/8"	Solid Axle
1011220	Sand Shoe Axle	16-1/2"	Solid Axle
1011221	Sand Shoe Axle	8-1/2"	schedule 40
1011223	Sand Shoe Axle	8-1/2"	schedule 80
1011223-HD	Sand Shoe Axle	8-1/2"	schedule 160
1011232	Sand Shoe Axle	8-3/8"	Solid Axle
1011217	Collar Assembly	1/2"	collar parts only!

Cushion Foot Kit (CMS)


Original equipment on many types of legs. 10" x 10" ground contact. Complete with rubber cushion, nuts and bolts. **Part No. 716059**

Cushion Foot Kit

Original equipment on 51000 legs. 10" x 10" square removable cushion foot **Part No. LG0048-01**



Part No.Description1190043Axle Housing



5.875"

WHEEL ASSEMBLY with center plate. 3.625" Wide, 9" Diameter Part No. 1011224 use w/ 1011218 listed above.





SHOE REPAIR KIT FOR JOST/J-MODEL 10" SQ. CUSH FOOT Part No. C10717K Consists of: B10148 rubber cushion, B10149 retainer plate, C10145.1 housing (2), and C10150 base (10")

Notes

Standard Duty

Standard Duty

LoPro, Std Duty

Standard Duty

Heavy Duty

Heavy Duty

Low Profile

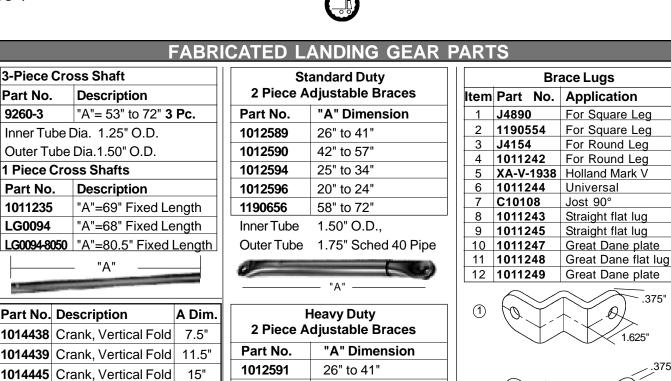
Wheel Foot

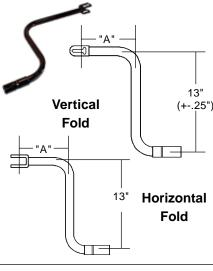
LoPro. 7ga. w/patch

Heavy Duty

Heavy Duty

LoPro, Std Duty





1014440 Crank, Vertical Fold

1014442 Crank, Horiz. Fold

1014444 Crank, Horiz. Fold

1014446 Crank, Horiz. Fold

ength	Outer Tube	1.75" Sched 40 Pipe
-		_ "A"
Dim.		leavy Duty
7.5"	2 Piece A	djustable Braces
11.5"	Part No.	"A" Dimension
15"	1012591	26" to 41"
21"	1012592	35" to 54"
7.5"	1011233	56" to 72"
12"	Inner Tube	2.0" O.D.,
15"	Outer Tube	2.0" Sched 40 Pipe
13" 25")	10 41/2"	- "A" 5-1/4" 3-7/8"

375" 3 R 1.40' 1" 9.87 (4)C. .375' 7.50 375' (5) . 1.500 375"

(2)

(6)

(7)

(8) top

9

bottom



FLEETCRAFT

9-1/2"

Part No. **Kit Contents**

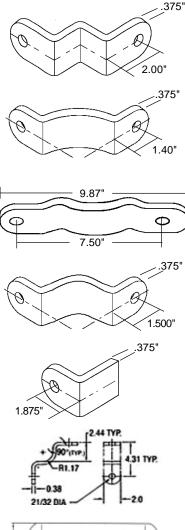
SQHDWKIT 1011235 cross shaft, 1014438 (7.5") crank handle and J4890 brace ears for square legs.

(12)

1-1/2"

1/2

- 1011235 cross shaft, 1014445 (15")crank handle SQHDWKIT15 and J4890 brace ears for square legs.
- SQHDWKIT21 1011235 cross shaft, 1014440 (21")crank handle and J4890 brace ears for square legs.



6-21/32'

7-1/2" 8-13/32'

9-1/4

.375"

1.625"



Part No.

9260-3

Part No.

1011235

LG0094

HOPPER GEAR BOXES AND BOLT KIT

Grain Hopper Gearbox TIMPTE STYLE Kwik Shift Constant Mesh Gear Box (shaft length is 20.13" from base.) Part No. 742089

Grain Hopper Gearbox TIMPTE STYLE Kwik Shift Constant Mesh Gear Box (shaft length is 22.63" from base.) Part No. 742119

Grain Hopper Gearbox CORNHUSKER SHORT SHAFT Kwik Shift Constant Mesh Gear Box (shaft length is 3" from base.) Part No. 741805

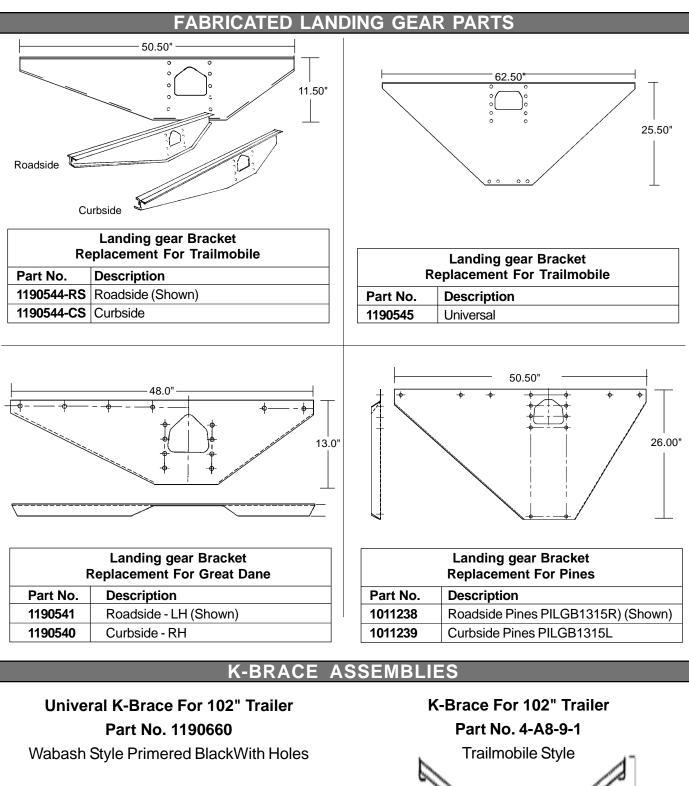
Landing gear Bolt KitEnough Bolts For One Leg InstallationPart No.Description1157014Ten (10) 5/8"-18 x 1¹/₂" grade 5hex bolts and nylon insert lock nuts

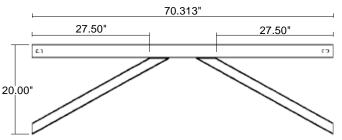


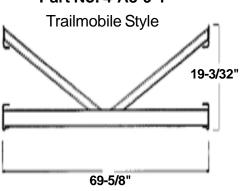












LIGHT DUTY COMMERCIAL JACKS AND LANDING GEAR

Converter Dolly Jacks



Part No.:	JS-300-J
Static Load Capacity:	1,200 lbs.
Retracted Length:	29.4"
Extended Length:	44.4"
Wheel Size:	5"x2" Steel
Weight	Approx. 36 lbs.

Part No.:	JS-300-JR
Static Load Capacity:	500 lbs.
Retracted Length:	29.4"
Extended Length:	44.4"
Wheel Size:	5"x2" Plastic
Weight	Approx 34 lbs.
Part No.:	XA-V-350
Wheel Assembly Only	,

SAF *Holland*

Part No. JS-300-B

(No Footware) 23.7" - 38.7"



Single Drop Leg

Part No.:	JS150-SB	
Static Load Capacity	25,000 lbs.	
Retracted Length:	29.75"	
Extended Length:	54.75"	
Weight	Approx 50 lbs.	
Holes placed 2 inches apart on lower leg		
allow the pin to be inserted for		
supporting 25,000 pounds.		

Anti-Nosedive Jack

Part No. LG1870 (Fully Assembled!) Non-lifting support jack prevents upending of trailers when not connected to a truck during loading and unloading. Unique hole pattern in the outer housing and retract tube provides maximum adjustment. 10,000 lbs. vertical load rating.



PINS FOR ANTI-NOSEDIVE JACKS -

Tempered spring steel lock. Part No. Dia. Length 1012039-1/21/2" 4" 1012039-5/85/8" 4" 1012039-3/43/4" 4"







Part No.: L	G8700-310000018
Static Load Capac	ity: 12,000 lbs.
Lift Capacity:	10,000 lbs.
Retracted Length:	24.38"
Extended Length:	49.88"
Crank Travel:	13.5" travel / 12" drop
Drop Increments:	4"
Part No.: L	G8700-313072000
same as above, a	and spring loaded!

LG9700-71000000

25.125"

42.125"

8" x 10"

17"

15,000 lbs.

10,000 lbs.

Full Crank Jacks

Static Load Capacity:

Retracted Length:

Extended Length:

Part No.:

Lift Capacity:

Crank Travel:

Foot Pad:



Part No.:	LGD700-212072000
Static Load Capac	ity: 20,000 lbs.
Lift Capacity:@50 ft./lt	os. torq. input 6,000 lbs.
Lift Capacity:@100 ft./	lbs. torq. input 12,500 lbs.
Retracted Length:	24 ³ /8"
Extended Length:	50 ³ /8"
Crank Travel:	12"
Drop Leg Travel:(Ho	oles on 2" centers) 14"
Foot Pad:	9" x 9"



Part No.: LG	4700-324000000
Static Load Capacity	: 25,000 lbs.
Lift Capacity:	25,000 lbs.
Retracted Length:	26.75"
Extended Length:	51.25"
Crank Travel: 13	3.5" travel / 12" drop
Drop Increments:	4"



Load Stabilizer Jacks

Part No.:	1010181
Static Load Capacity	40,000 lbs.
Retracted Length:	44"
Extended Length:	51"
Weight	Approx 35 lbs.

14" Diameter Base, 3" Diameter Pipe. Meets OSHA requirements for stabilizing trailers while loading and unloading.



Part No.:	JS-2000
Static Load Capacity	62,500 lbs.
Lift Capacity w/ 100ft lbs	8,000 lbs.
Crank Turns per inch	2.5
Top Pad Size	6" X 20"
Base Pad Size	12 X 18"
Wheel Size	9" diameter

Meets OSHA requirement 1910.178 k 3.